# Tighter risk certificates for neural networks

María Pérez-Ortiz

MARIA.PEREZ@UCL.AC.UK

AI Centre, University College London (UK)

RIVASPLATA@GOOGLE.COM

Omar Rivasplata
DeepMind (UK)

J.SHAWE-TAYLOR@UCL.AC.UK

John Shawe-Taylor
AI Centre, University College London (UK)

Csaba Szepesvári

SZEPI@GOOGLE.COM

DeepMind (UK)

Editor: Kevin Murphy and Bernhard Schölkopf

#### Abstract

This paper presents an empirical study regarding training probabilistic neural networks using training objectives derived from PAC-Bayes bounds. In the context of probabilistic neural networks, the output of training is a probability distribution over network weights. We present two training objectives, used here for the first time in connection with training neural networks. These two training objectives are derived from tight PAC-Bayes bounds. We also re-implement a previously used training objective based on a classical PAC-Bayes bound, to compare the properties of the predictors learned using the different training objectives. We compute risk certificates for the learnt predictors, based on part of the data used to learn the predictors. We further experiment with different types of priors on the weights (both data-free and data-dependent priors) and neural network architectures. Our experiments on MNIST and CIFAR-10 show that our training methods produce competitive test set errors and non-vacuous risk bounds with much tighter values than previous results in the literature, showing promise not only to guide the learning algorithm through bounding the risk but also for model selection. These observations suggest that the methods studied here might be good candidates for self-certified learning, in the sense of certifying the risk on any unseen data (from the same data-generating distribution) with a numerical certificate that is evaluated on the same dataset that was used to learn the predictor.

**Keywords:** Deep learning, neural work training, weight randomization, generalization, pathwise reparametrized gradients, PAC-Bayes with Backprop, data-dependent priors.

#### 1. Introduction

In a probabilistic neural network, the result of the training process is a distribution over network weights, rather than simply fixed weights. Several prediction schemes can be devised based on a probability distribution over weights. For instance, one may use a randomized predictor, where each prediction is done by randomly sampling the weights from the data-dependent distribution obtained as the result of the training process. Another possible scheme consists of predicting with the mean of the learned distribution. Yet another prediction scheme is based on integrating the predictions of all possible parameter settings, weighted according to the learned distribution.

©2000 M. Pérez-Ortiz, O. Rivasplata, J. Shawe-Taylor, C. Szepesvári.

License: CC-BY 4.0, see https://creativecommons.org/licenses/by/4.0/. Attribution requirements are provided at http://jmlr.org/papers/v1/xxx00a.html.

In this paper we experiment with probabilistic neural networks from a PAC-Bayesian approach. We name 'PAC-Bayes with Backprop' (PBB) the family of (probabilistic) neural network training methods derived from PAC-Bayes bounds and optimized through stochastic gradient descent. The work reported here is the result of our empirical studies undertaken to investigate three PBB training objectives. For reference, they are the functions  $f_{\text{quad}}$ ,  $f_{\text{lambda}}$  and  $f_{\text{classic}}$ , shown respectively in Eq. (9), Eq. (10) and Eq. (11) below. These objectives are based on PAC-Bayes bounds with similar names, which are relaxations of the PAC-Bayes relative entropy bound (Langford and Seeger, 2001), also known as the PAC-Bayes-kl bound in the literature. The classic PAC-Bayes bound, from which  $f_{\rm classic}$  is derived, is that of McAllester (1999), but we use it with the improved dependence on the number of training patterns as clarified by Maurer (2004). The PAC-Bayes-lambda bound is that of Thiemann et al. (2017). The PAC-Bayes-quadratic bound, from which  $f_{\text{quad}}$  is derived, was first introduced by us in the preprint Rivasplata et al. (2019). Importantly, our work shows tightness of the numerical certificates on the error of the randomized classifiers generated by these training methods. In each case, the computed certificate is valid on unseen examples (from the same data distribution as the training data), and is evaluated using (part of) the data set that was used to learn the predictor for which the certificate is valid. These properties make our work a first example of self-certified learning, which proposes to use the whole dataset for learning a predictor and certifying its risk on unseen data, without the need for data splitting protocols both for testing and model selection.

Our line of research owes credit to previous works that have trained a probabilistic neural network by minimizing a PAC-Bayes bound, or used a PAC-Bayes bound to give risk certificates for trained neural networks. Langford and Caruana (2001) developed a method to train a probabilistic neural network by randomizing the weights with Gaussian noise (adjusted in a data-dependent way via a sensitivity analysis), and computed an upper bound on the error using the PAC-Bayes-kl bound. They also suggested that PAC-Bayes bounds might be fruitful for computing non-vacuous generalization bounds for neural nets. Dziugaite and Roy (2017) used a training objective (essentially equivalent to  $f_{\rm classic}$ ) based on a relaxation of the PAC-Bayes-kl bound. They optimized this objective using stochastic gradient descent (SGD), and computed a confidence bound on the error of the randomized classifier following the same approach that Langford and Caruana (2001) used to compute their error bound. Dziugaite and Roy (2018) developed a two-stage method to train a probabilistic neural net, which in the first stage trains a prior mean by empirical risk minimization via stochastic gradient Langevin dynamics (Welling and Teh, 2011), and in the second stage re-uses the same training data used for the prior in order to train a posterior Gaussian distribution over weights by minimizing a relaxation of the classic PAC-Bayes bound which accounts for the data re-use.

In this paper we report experiments on MINIST and CIFAR-10 with the three training objectives mentioned above. We used by default the randomized predictor scheme (also called the 'stochastic predictor' in the PAC-Bayes literature), justified by the fact that

<sup>1.</sup> Inversion of the PAC-Bayes-kl bound (we explain this in Section 6) gives a certificate (upper bound) on the risk of the randomized predictor, in terms of its empirical error and other quantities. The empirical error term is evaluated indirectly by Monte Carlo sampling, and a bound on the tail of the Monte Carlo evaluation (Langford and Caruana, 2001, Theorem 2.5) is combined with the PAC-Bayes-kl bound to give a numerical risk certificate that holds with high probability over data and Monte Carlo samples.

PAC-Bayes bounds give high-confidence guarantees on the expected loss of the randomized predictor. Since training is based on a surrogate loss function, optimizing a PBB objective gives a high-confidence guarantee on the randomized predictor's risk under the surrogate loss. Accordingly, to obtain guarantees that are valid for the classification error (i.e. the zero-one loss), we separately evaluate a confidence bound for the error based on part of the data that was used to learn the randomized predictor (following the procedure that was used by Langford and Caruana (2001) and Dziugaite and Roy (2017)). For comparison we also report test set error for the randomized predictor, and for the other two predictor schemes described above, namely, the posterior mean and the ensemble predictors.

Our work took inspiration from Blundell et al. (2015), whose results showed that randomized weights achieve competitive test set errors; and from Dziugaite and Roy (2017, 2018), whose results gave randomized neural network classifiers with reasonable test set errors and, more importantly, non-vacuous risk bound values. Our experiments show that PBB training objectives can (a) achieve competitive test set errors (e.g. comparable to Blundell et al. (2015) and empirical risk minimisation), while also (b) deliver risk certificates with reasonably tight values. Our results show as well a significant improvement over those of Dziugaite and Roy (2017, 2018): we further close the gap between the risk certificate (bound value) and the risk estimate (test set error rate). As we argue below, this improvement comes from the tightness of the PAC-Bayes bounds we used, which is established analytically and corroborated by our experiments on MNIST and CIFAR-10 with deep fully connected networks and convolutional neural networks.

Regarding the tightness of the training objectives, Dziugaite and Roy's training objective (which in our notation takes essentially the form of  $f_{\rm classic}$  shown in Eq. (11) below) has the disadvantage of being sub-optimal in the regime of small losses. This is because to obtain it they relaxed the PAC-Bayes-kl bound via an inequality that is loose in this regime. The looseness was the price paid for having a computable objective. Note that small losses is precisely the regime of interest in neural network training (although the true loss being small is dataset and architecture dependent). By contrast, our proposed training objectives ( $f_{\rm quad}$  and  $f_{\rm lambda}$  in Eq. (9) and Eq. (10) below) are based on relaxing the PAC-Bayes-kl bound by an inequality that is tighter in this same regime of small losses, which is one of the reasons explaining our tighter risk certificates in MNIST (not for CIFAR-10, which could be explained by the large empirical loss obtained at the end of the optimisation). Interestingly, our own re-implementation of  $f_{\rm classic}$  also gave improved results compared to the results of Dziugaite and Roy, which suggests that besides the training objectives we used, also the training strategies we used are responsible for the improvements.

A clear advantage of PAC-Bayes with Backprop (PBB) methods is being an instance of self-certified<sup>2</sup> learning: When training probabilistic neural nets by PBB methods the output is not just a predictor but simultaneously a *tight risk certificate* that guarantees the quality of predictions on unseen examples. The value of self-certified learning algorithms (cf. Freund, 1998) is in the possibility of using of all the available data to achieve both goals (learning a predictor and certifying its risk) simultaneously, thus making efficient use of the available data. Note that risk certificates *per se* will not impress until their reported values match or closely follow the classification error rates evaluated on a test set,

<sup>2.</sup> We say that a learning method is *self-certified* if it uses all the available data in order to simultaneously output a predictor and a reasonably tight risk certificate that is valid on unseen data.

so that the risk certificate is informative of the out-of-sample error. This is where our work makes a significant contribution, since our PBB training methods lead to risk certificates for neural nets with much tighter values than previous works in the literature. Once again, the solution found by our learning procedure comes together with a high-confidence guarantee that certifies its risk under the surrogate training loss, and to obtain a high-confidence guarantee for the classification error (zero-one loss) we evaluate *post training* a risk bound. A more ambitious goal would be to establish calibration<sup>3</sup> of the surrogate cross-entropy loss, so then minimizing it would guarantee minimal classification error.

We would like to highlight the elegant simplicity of the methods presented here: Our results are achieved i) with priors learnt through empirical risk minimisation of the surrogate loss on a subset of the dataset (which does not overlap with the data used for computing the risk certificate for the randomized predictor, thus in line with classical PAC-Bayes priors) and ii) via classical SGD optimization. In contrast, Dziugaite and Roy (2018) trained a special type of data-dependent PAC-Bayes prior on the whole dataset using SGLD optimization. They justified this procedure arguing that the limit distribution of SGLD satisfies the differential privacy property (but a finite-time guarantee was missing), and relaxed the PAC-Bayes bound with a correction term based on the concept of max-information<sup>4</sup> to account for using the same data to train the prior mean and to evaluate the PAC-Bayes bound. Furthermore, our methods do not involve tampering with the training objective, as opposed to Blundell et al. (2015), who used a "KL attenuating trick" by inserting a tunable parameter as a factor of the Kullback-Leibler (KL) divergence in their objective. Our work highlights the point that it is worthwhile studying simple methods, not just to understand their scope or for the sake of having a more controlled experimental setup, but also to more accurately assess the real value added by the 'extras' of the more complex methods.

#### Our contributions:

- 1. We rigorously study and illustrate 'PAC-Bayes with Backprop' (PBB), a generic strategy to derive neural network training methods from PAC-Bayes bounds.
- 2. We propose —and experiment with— two new PBB training objectives: one derived from the PAC-Bayes-quadratic bound of Rivasplata et al. (2019), and one derived from the PAC-Bayes-lambda bound of Thiemann et al. (2017).
- We also re-implement the training objective used by Dziugaite and Roy for the sake of comparing our training objectives and training strategy, both with respect to test set accuracy and risk certificates obtained.
- 4. We connect PAC-Bayes with Backprop (PBB) methods to the Bayes-by-Backprop (BBB) method of Blundell et al. (2015) which is inspired by Bayesian learning and achieved competitive test set accuracy. Unlike BBB, our training methods require less heuristics and also provide a risk certificate; not just an error estimate based on a test set.
- 5. We demonstrate via experimental results that PBB methods might be able to achieve self-certified learning with nontrivial certificates: obtaining competitive test set errors and computing non-vacuous bounds with much tighter values than previous works.

<sup>3.</sup> Akin to results on calibration of the surrogate hinge loss, cf. Steinwart and Christmann (2008).

<sup>4.</sup> Dwork et al. (2015a,b) proposed this concept in the context of adaptive data analysis.

Broader context. Deep learning is a vibrant research area. The success of deep neural network models in several tasks has motivated many works that study their optimization and generalization properties, some of the collective knowledge is condensed in a few recent sources such as Montavon et al. (2012); Goodfellow et al. (2016); Aggarwal (2018). Some works focus on experimenting with methods to train neural networks, others aim at generating knowledge and understanding about these fascinating learning systems. In this paper we intend to contribute both ways. We focus on supervised classification problems through probabilistic neural networks, and we experiment with training objectives that are principled and consist of interpretable quantities. Furthermore, our work puts an emphasis on certifying the quality of predictions beyond a specific data set.

Note that known neural network training methods range from those that have been developed based mainly on heuristics to those derived from sound principles. Bayesian learning, for instance, offers principled approaches for learning data-dependent distributions over network weights (see e.g. Buntine and Weigend, 1991, Neal, 1992, MacKay, 1992, Barber and Bishop, 1997), hence probabilistic neural nets arise naturally in this approach. Bayesian neural networks continue to be developed, with notable recent contributions e.g. by Hernández-Lobato and Adams (2015); Martens and Grosse (2015); Blundell et al. (2015); Gal and Ghahramani (2016); Louizos and Welling (2016); Ritter et al. (2018); Khan and Lin (2017); Osawa et al. (2019); Maddox et al. (2019), among others. Our work is complementary of Bayesian learning in the sense that our methods also offer principled training objectives for learning probabilistic neural networks. However, there are differences between the PAC-Bayes and Bayesian learning approaches that are important to keep in mind (see our discussions in Section 3 and Section 4). It is worth mentioning also that some works have pointed out the resemblance between PAC-Bayes bounds and the evidence lower bound (ELBO) of variational Bayesian inference (Alguier et al., 2016; Achille and Soatto, 2018; Thakur et al., 2019; Pitas, 2020). An insightful connection between Bayesian inference and the frequentist PAC-Bayes approach was discussed by Germain et al. (2016).

As we pointed out before, we are not the first to train a probabilistic neural network by minimizing a PAC-Bayes bound, or to use a PAC-Bayes bound to give risk certificates for trained neural networks. We already mentioned Langford and Caruana (2001) and Dziugaite and Roy (2017, 2018), whose works have directly influenced ours. Next, we comment on some other works that connect PAC-Bayes with neural networks. London (2017) approached the generalization of neural networks by a stability-based PAC-Bayes analysis, and proposed an adaptive sampling algorithm for SGD that optimizes its distribution over training instances using multiplicative weight updates. Neyshabur et al. (2017, 2018) examined the connection between some specifically defined complexity measures and generalization, the part related to our work is that they specialized a form of the classic PAC-Bayes bound and used Gaussian noise on network weights to give generalization bounds for probabilistic neural networks based on the norms of the weights. Zhou et al. (2019) compressed trained networks by pruning weights to a given target sparsity, and gave generalization guarantees on the compressed networks, which were based on randomizing predictors according to their 'description length' and a specialization of a PAC-Bayes bound of Catoni (2007).

We would like to point out that the present work builds on Rivasplata et al. (2019). In the meantime, more works have appeared that connect neural networks with PAC-Bayes bounds in various settings: Letarte et al. (2019), Viallard et al. (2019), Lan et al. (2020),

possibly among others. We do not elaborate on these works as they deal with significantly different settings than ours. The recent work by Dziugaite et al. (2021) is more closely related to ours in that they investigate the use of data to learn a PAC-Bayes prior.

Paper layout. The rest of the paper is organized as follows. In Section 2 we briefly recall some notions of supervised learning, mainly to set the notation used later. In Section 3 we outline the PAC-Bayes framework and discuss some PAC-Bayes bounds, while in Section 5 we present the training objectives derived from them. Section 4 discusses the connection between our work and Blundell et al. (2015). The technical Section 6 describes the binary KL inversion strategy and the ways we use it. In Section 7 we present our experimental results. We conclude and discuss future research directions in Section 8.

### 2. Generalization through risk upper bounds

An algorithm that trains a neural network receives a finite list of training examples and produces a data-dependent weight vector  $\hat{w} \in \mathcal{W} \subset \mathbb{R}^p$ , which is used to make predictions on unseen examples. The ultimate goal is for the algorithm to find a weight vector that generalizes<sup>5</sup> well, meaning that the decisions arrived at by using the learned  $\hat{w}$  should give rise to a small loss on unseen examples from the same distribution as the training data. Turning this into precise statements requires a formal description of the learning setting, briefly discussed next. The reader familiar with learning theory can skip the next couple of paragraphs and come back if they need clarifications regarding notation.

The training algorithm receives a size-n random sample  $S = (Z_1, \ldots, Z_n)$ . Each example  $Z_i$  is randomly drawn from a space  $\mathcal{Z}$  according to an underlying (but unknown) probability distribution  $P \in \mathcal{M}_1(\mathcal{Z})$ . The example space usually takes the form  $\mathcal{Z} = \mathcal{X} \times \mathcal{Y}$  in supervised learning, where  $\mathcal{X} \subset \mathbb{R}^d$  and  $\mathcal{Y} \subset \mathbb{R}$ , each example being a pair  $Z_i = (X_i, Y_i)$  consisting of an input  $X_i$  and its corresponding label  $Y_i$ . A space  $\mathcal{W} \subseteq \mathbb{R}^p$  encompasses all possible weights, and it is understood that each possible weight vector  $w \in \mathcal{W}$  maps to a predictor function  $h_w : \mathcal{X} \to \mathcal{Y}$  that will assign a label  $h_w(X) \in \mathcal{Y}$  to each new input  $X \in \mathcal{X}$ . While statistical inference is largely concerned with elucidating properties of the unknown data-generating distribution, the main focus of machine learning is on the quality of predictions, measured by the expected loss on unseen examples, also called the risk:

$$L(w) = \mathbb{E}[\ell(w, Z)] = \int_{\mathcal{Z}} \ell(w, z) P(dz).$$
 (1)

Here  $\ell: \mathcal{W} \times \mathcal{Z} \to [0, \infty)$  is a fixed loss function. With these components, regression is defined as the problem when  $\mathcal{Y} = \mathbb{R}$  and the loss function is the squared loss, namely  $\ell(w, z) = (y - h_w(x))^2$  where z = (x, y) is the input-label pair, while binary classification is the problem where  $\mathcal{Y} = \{0, 1\}$  (or  $\mathcal{Y} = \{-1, +1\}$ ) and the loss is set to be the zero-one loss:  $\ell(w, z) = \mathbb{I}[y \neq h_w(x)]$ .

The goal of learning is to find a weight vector with small risk L(w). However, since the data-generating distribution P is unknown, L(w) is an unobservable objective. Replacing

<sup>5.</sup> In statistical learning theory the meaning of *generalization* of a learning method has a precise definition (see e.g. Shalev-Shwartz and Ben-David, 2014). We use the word in a slightly broader sense here.

<sup>6.</sup>  $\mathcal{M}_1(\mathcal{Z})$  denotes the set of all probability measures over  $\mathcal{Z}$ .

the expected loss with the average loss on the data gives rise to an observable objective called the *empirical risk* functional:

$$\hat{L}_S(w) = \frac{1}{n} \sum_{i=1}^n \ell(w, Z_i).$$
 (2)

In practice, the minimization of  $\hat{L}_S$  is often done with some version of gradient descent. Since the zero-one loss gives rise to a piecewise constant loss function, which is provably hard to optimize, in classification it is common to replace it with a smooth(er) loss, such as the cross-entropy loss, while changing the range of  $h_w$  to [0,1].

Under certain conditions, a small empirical risk leads to a weight that is guaranteed to have a small risk gap<sup>7</sup>. Examples of such conditions are when the set of functions  $\{h_w : w \in \mathbb{R}^p\}$  representable has a small capacity relative to the sample size, or the map that produces the weights given the data is stable. However, often minimizing the empirical risk can lead to a situation where the risk of the learned weight is significantly larger than the empirical risk —a case of overfitting. To prevent overfitting, various methods are commonly used. These include complexity regularization, early stopping, injecting noise in various places into the learning process, etc (e.g. Srivastava et al., 2014, Wan et al., 2013, Caruana et al., 2000, Hinton and van Camp, 1993a,b).

An alternative to these is to minimize a surrogate objective which is guaranteed to give an upper bound on the risk. As long as the upper bound is tight and the optimization gives rise to a small value for the surrogate objective, the user can be sure that the risk will also be small: In this sense, overfitting is automatically prevented, while we also automatically get a self-bounding learning method (cf. Freund, 1998; Langford and Blum, 2003). In this paper we follow this last approach, with two specific training objectives derived from corresponding PAC-Bayes bounds, which we introduce in the next section. The approach to learning data-dependent distributions over hypotheses by minimizing a PAC-Bayes bound was mentioned already by McAllester (1999), credit for this approach in various contexts is due also to Germain et al. (2009), Seldin and Tishby (2010), Keshet et al. (2011), Noy and Crammer (2014), Keshet et al. (2017), among others. Subsequent use of this approach for training neural nets was done by Dziugaite and Roy (2017, 2018).

As will be demonstrated below, our experiments based on our two training objectives  $f_{\text{quad}}$  and  $f_{\text{lambda}}$  (Eq. (9) and Eq. (10) below) lead to (a) test set performance comparable to that of the Bayesian learning method used by Blundell et al. (2015), while (b) computing non-vacuous bounds with tighter values than those obtained by  $f_{\text{classic}}$  (Eq. (11) below) which is essentially equivalent to the training objective used by Dziugaite and Roy.

### 3. PAC-Bayes bounds

Probabilistic neural networks are realized as probability distributions over the weight space. While the outcome of a classical (non-probabilistic) neural network training method is a data-dependent weight vector, the outcome of training a probabilistic neural network is a data-dependent distribution<sup>8</sup>  $Q_S$  over network weights. Then, given a fresh input X, the

<sup>7.</sup> The risk gap is the difference between the risk (1) and the empirical risk (2).

<sup>8.</sup> Formally, a data-dependent distribution over W is a stochastic kernel from S to W. This formalization of data-dependent distributions over predictors is covered by Rivasplata et al. (2020).

probabilistic network predicts its label by drawing a weight vector W at random according to  $Q_S$  and applying the predictor  $h_W$  to X. Each new prediction requires a fresh draw. One way, which we adopt in this paper, to measure the performance of the resulting randomizing predictor, is to use the expected loss over the random draws of weights. Accordingly, the average empirical loss becomes  $Q_S[\hat{L}_S] = \int_{\mathcal{W}} \hat{L}_S(w)Q_S(dw)$  and the average population loss becomes  $Q_S[L] = \int_{\mathcal{W}} L(w)Q_S(dw)$ . In general, we denote by  $\rho[f]$  the integral  $\int_{\mathcal{W}} f(w)\rho(dw)$  whenever  $\rho$  is a probability distribution over  $\mathcal{W}$  and  $f: \mathcal{W} \to \mathbb{R}$  an integrable function.

To introduce the promised PAC-Bayes bounds we need to recall some further definitions. Given two probability distributions  $Q, Q' \in \mathcal{M}_1(\mathcal{W})$ , the Kullback-Leibler (KL) divergence of Q from Q', also known as relative entropy of Q given Q', is defined as follows:

$$KL(Q||Q') = \int_{\mathcal{W}} \log\left(\frac{dQ}{dQ'}\right) dQ$$

when dQ/dQ', the Radon-Nikodym derivative of Q with respect to Q', is defined; otherwise  $\mathrm{KL}(Q||Q') = \infty$ . For  $q, q' \in [0, 1]$  we write

$$kl(q||q') = q\log(\frac{q}{q'}) + (1-q)\log(\frac{1-q}{1-q'})$$
(3)

which is called the binary KL divergence, and is the divergence of the Bernoulli distribution with parameter q from the Bernoulli distribution with parameter q'.

The PAC-Bayes-kl inequality, originally called the PAC-Bayes relative entropy bound (Langford and Seeger, 2001; see also Seeger, 2002; Maurer, 2004), concludes that as long as the loss function takes values in [0, 1], then for any  $\delta \in [0, 1]$ , with probability at least  $1 - \delta$  over size-n random samples S, for any distribution Q over W it holds that

$$kl(Q[\hat{L}_S]||Q[L]) \le \frac{KL(Q||Q^0) + \log(\frac{2\sqrt{n}}{\delta})}{n}, \tag{4}$$

where  $Q^0$  is a data-free distribution over  $\mathcal{W}$ , which means that  $Q^0$  is fixed without any dependence on the data on which the bound is evaluated. One can lower-bound the binary KL divergence, e.g., using the well-known version of Pinsker's inequality  $\mathrm{kl}(\hat{p}||p) \geq 2(p-\hat{p})^2$ , and then solve the resulting inequality for Q[L] (see e.g. Tolstikhin and Seldin, 2013). Alternatively, one may use the refined version of Pinsker's inequality  $\mathrm{kl}(\hat{p}||p) \geq (p-\hat{p})^2/(2p)$  valid for  $\hat{p} < p$  (see e.g. Boucheron et al., 2013, Lemma 8.4), and thus get

$$Q[L] - Q[\hat{L}_S] \le \sqrt{2Q[L] \frac{\text{KL}(Q||Q^0) + \log(\frac{2\sqrt{n}}{\delta})}{n}}.$$
 (\*)

The difference to the result one gets from the well-known version of Pinsker's inequality is the appearance of Q[L] under the square root. This, in particular, tells us that the inequality is tighter when the population loss, Q[L], is smaller (specifically when Q[L] < 1/4, see Section 5.2 below). But it is exactly because of the appearance of Q[L] on the right-hand side that this bound is not immediately useful for optimization purposes. However, one can view the above inequality as a quadratic inequality on  $\sqrt{Q[L]}$ . Solving this inequality for Q[L] leads to the following empirical PAC-Bayes bound, which to the best of our knowledge is new:

**Theorem 1** For any n, for any  $P \in \mathcal{M}_1(\mathcal{Z})$ , for any data-free distribution  $Q^0 \in \mathcal{M}_1(\mathcal{W})$ , for any loss function with range [0,1], for any  $\delta \in (0,1)$ , with probability  $\geq 1-\delta$  over size-n i.i.d. samples  $S \sim P^n$ , simultaneously for all distributions Q over  $\mathcal{W}$  we have

$$Q[L] \le \left(\sqrt{Q[\hat{L}_S] + \frac{\mathrm{KL}(Q\|Q^0) + \log(\frac{2\sqrt{n}}{\delta})}{2n}} + \sqrt{\frac{\mathrm{KL}(Q\|Q^0) + \log(\frac{2\sqrt{n}}{\delta})}{2n}}\right)^2. \tag{5}$$

Alternatively, using (\*) combined with the inequality  $\sqrt{ab} \leq \frac{1}{2}(\lambda a + \frac{b}{\lambda})$  valid for all  $\lambda > 0$ , after some derivations one obtains the PAC-Bayes- $\lambda$  bound of Thiemann et al. (2017):

**Theorem 2** For any n, for any  $P \in \mathcal{M}_1(\mathcal{Z})$ , for any data-free distribution  $Q^0 \in \mathcal{M}_1(\mathcal{W})$ , for any loss function with range [0,1], for any  $\delta \in (0,1)$ , with probability  $\geq 1-\delta$  over size-n i.i.d. samples  $S \sim P^n$ , simultaneously for all distributions Q over  $\mathcal{W}$  and  $\lambda \in (0,2)$  we have

$$Q[L] \le \frac{Q[\hat{L}_S]}{1 - \lambda/2} + \frac{\text{KL}(Q||Q^0) + \log(2\sqrt{n}/\delta)}{n\lambda(1 - \lambda/2)}.$$
 (6)

For convenience, we quote the classical PAC-Bayes bound of McAllester (1999):

**Theorem 3** For any n, for any  $P \in \mathcal{M}_1(\mathcal{Z})$ , for any data-free distribution  $Q^0 \in \mathcal{M}_1(\mathcal{W})$ , for any loss function with range [0,1], for any  $\delta \in (0,1)$ , with probability  $\geq 1-\delta$  over size-n i.i.d. samples  $S \sim P^n$ , simultaneously for all distributions Q over  $\mathcal{W}$  we have

$$Q[L] \le Q[\hat{L}_S] + \sqrt{\frac{\mathrm{KL}(Q||Q^0) + \log(\frac{2\sqrt{n}}{\delta})}{2n}}.$$
 (7)

The original proof of McAllester (1999) gave a slightly looser bound. The form presented in Theorem 3 is with the sharp dependence on n due to Maurer (2004).

Notice that the conclusion of these theorems is an upper bound on Q[L] that holds simultaneously for all distributions Q over weights, with high probability (over samples). In particular, the bounds allow to choose a distribution  $Q_S$  in a data-dependent manner, which is why they are usually called 'posterior' distributions in the PAC-Bayesian literature. However, these distributions should not be confused with Bayesian posteriors. Note that in the frequentist PAC-Bayes learning approach, what is called 'prior' is a reference distribution, and what is called 'posterior' is an unrestricted distribution, in the sense that there is no likelihood-type factor connecting these two distributions.

These theorems could be re-written directly in terms of the data-dependent distributions  $Q_S$  represented as stochastic kernels, as done by Rivasplata et al. (2020). Below in Section 5 we discuss training objectives derived from these bounds. Notice that there are many other PAC-Bayes bounds available in the literature; the usual ones are by McAllester (1999), Langford and Seeger (2001), Catoni (2007); but see also McAllester (2003), Keshet et al. (2011), the mini tutorial of van Erven (2014) and the primer of Guedj (2019). Each such bound readily leads to a training objective by replicating our procedure.

## 4. The Bayes by Backprop (BBB) objective

The 'Bayes by backprop' (BBB) method of Blundell et al. (2015) is inspired by a variational Bayes argument (Jordan et al., 1998; Fox and Roberts, 2012), where the idea is to learn a distribution over the weights that approximate the Bayesian posterior distribution. Choosing a p-dimensional Gaussian  $Q_{\theta} = \mu + \sigma \mathcal{N}(0, I)$ , parametrized by  $\theta = (\mu, \sigma) \in \mathbb{R}^p \times \mathbb{R}^p$ , the optimum parameters are those that minimize  $\mathrm{KL}(Q_{\theta}||P(\cdot|S))$ , i.e. the KL divergence from  $Q_{\theta}$  and the Bayesian posterior  $P(\cdot|S)$ . By a simple calculation, and using the Bayes rule, one can extract:

$$\mathrm{KL}(Q_{\theta} || P(\cdot | S)) = \int_{\mathcal{W}} -\log(P(S|w))Q_{\theta}(dw) + \mathrm{KL}(Q_{\theta} || Q^{0}),$$

where  $Q^0$  stands here for the Bayesian prior distribution. Thus, minimizing  $KL(Q_{\theta}||P(\cdot|S))$  is equivalent to minimizing the right-hand side, which presents a sum of a data-dependent term (the expected negative log-likelihood) and a prior-dependent term ( $KL(Q_{\theta}||Q^0)$ ), which makes this optimization problem analogous to that of minimizing a PAC-Bayes bound, since the latter also balances a fit-to-data term (the empirical loss) term and a fit-to-prior term (the KL). There is indeed a close connection between the PAC-Bayes and Bayesian learning approaches, as has been pointed out by the work of Germain et al. (2016), when the loss function is the negative log-likelihood. Beyond this special case, the PAC-Bayes learning approach offers a lot more flexibility in design choices, such as the choice of loss functions and the choice of distributions. This is because the PAC-Bayes 'prior' is a reference distribution and the PAC-Bayes 'posterior' does not need to be derived from a prior by an update factor. This is a crucial difference with Bayesian learning, and one that makes the PAC-Bayes framework a lot more flexible in the choice of distributions over parameters, even compared to generalized Bayesian approaches (Bissiri et al., 2016).

As we mentioned before, the training objective proposed by Blundell et al. (2015) is inspired by the variational Bayesian argument outlined above, in particular, in our notation the training objective they proposed and experimented with is as follows:

$$f_{\text{bbb}}(Q) = Q[\hat{L}_S] + \eta \frac{\text{KL}(Q||Q^0)}{n}. \tag{8}$$

The scaling factor,  $\eta > 0$ , is introduced in a heuristic manner to make the method more flexible, while the variational Bayes argument gives (8) with  $\eta = 1$ . When  $\eta$  is treated as a tuning parameter, the method can be interpreted as searching in "KL balls" centered at  $Q^0$  of various radii. Thus, the KL term then plays the role of penalizing the complexity of the model space searched. Blundell et al. (2015) propose to optimize this objective (for a fixed  $\eta$ ) using stochastic gradient descent (SGD), which randomizes over both mini-batches and the weights, and uses the pathwise gradient estimate (Price, 1958). The resulting gradient-calculation procedure can be seen to be only at most twice as expensive as standard backpropagation —hence the name of their method. The hyperparameter  $\eta > 0$  is chosen using a validation set, which is also often used to select the best performing model among those that were produced during the course of running SGD (as opposed to using the model obtained when the optimization procedure finishes).

## 5. Towards practical PAC-Bayes with Backprop (PBB) methods

The essential idea of 'PAC-Bayes with Backprop' (PBB) is to train a probabilistic neural network by minimizing an upper bound on the risk, specifically, a PAC-Bayes bound. Here we present two training objectives, derived from Eq. (5) and Eq. (6) respectively, in the context of *classification problems* when the loss is the zero-one loss or a surrogate loss. These objectives are used here for the first time to train probabilistic neural networks. We also discuss the training objective derived from Eq. (7) for comparison purposes.

To optimize the weights of neural networks the standard idea is to use a form of stochastic gradient descent, which requires the ability to efficiently calculate gradients of the objective to be optimized. When the loss is the zero-one loss,  $w \mapsto \hat{L}_S^{01}(w)$ , the training loss viewed as a function of the weights, is piecewise constant, which makes simple gradient-based methods fail (since the gradient, whenever it exists, is zero). As such, it is customary to replace the zero-one loss with a smoother "surrogate loss" that plays well with gradient-based optimization. In particular, the standard loss used on multiclass classification problems is the cross-entropy loss,  $\ell^{\text{x-e}} : \mathbb{R}^k \times [k] \to \mathbb{R}$  defined by  $\ell^{\text{x-e}}(z,y) = -\log(\sigma(z)_y)$  where  $z \in \mathbb{R}^k$ ,  $y \in [k] = \{1, \ldots, k\}$  and  $\sigma : \mathbb{R}^k \to [0,1]^k$  is the soft-max function defined by  $\sigma(z)_i = \exp(z_i) / \sum_j \exp(z_j)$ . This choice can be justified on the grounds that  $\ell^{\text{x-e}}(z,y)$  gives an upper bound on the probability of mistake when the label is chosen at random from the distribution produced by applying soft-max on z (e.g., the output of the last linear layer of a neural network). We thus also propose to replace the zero-one loss with the cross-entropy loss in either Theorem 1 or Theorem 2, leading to the objectives

$$f_{\text{quad}}(Q) = \left(\sqrt{Q[\hat{L}_S^{\text{x-e}}] + \frac{\text{KL}(Q\|Q^0) + \log(\frac{2\sqrt{n}}{\delta})}{2n}} + \sqrt{\frac{\text{KL}(Q\|Q^0) + \log(\frac{2\sqrt{n}}{\delta})}{2n}}\right)^2$$
(9)

and

$$f_{\text{lambda}}(Q,\lambda) = \frac{Q[\hat{L}_S^{\text{x-e}}]}{1 - \lambda/2} + \frac{\text{KL}(Q||Q^0) + \log(2\sqrt{n}/\delta)}{n\lambda(1 - \lambda/2)}$$
(10)

where  $\hat{L}_S^{\text{x-e}}(w) = \frac{1}{n} \sum_{i=1}^n \tilde{\ell}_1^{\text{x-e}}(h_w(X_i), Y_i)$  denotes the empirical error rate under the 'bounded' version of cross-entropy loss, namely the loss  $\tilde{\ell}_1^{\text{x-e}}$  described below, and  $h_w : \mathcal{X} \to \mathbb{R}^k$  denotes the function implemented by the neural network that uses weights w.

For comparison, the training objective derived from Theorem 3 takes the following form:

$$f_{\text{classic}}(Q) = Q[\hat{L}_S^{\text{x-e}}] + \sqrt{\frac{\text{KL}(Q||Q^0) + \log(\frac{2\sqrt{n}}{\delta})}{2n}} \ . \tag{11}$$

The next issue to address is that the cross-entropy loss is unbounded, while the previous theorems required a bounded loss. This is fixed by enforcing an upper bound on the cross-entropy loss by lower-bounding the network probabilities by a value  $p_{\min} > 0$  (Dziugaite and Roy, 2018). This is achieved by replacing  $\sigma$  in the definition of  $\ell^{x-e}$  by

<sup>9.</sup> Indeed, owning to the inequality  $\log(x) \leq x - 1$ , which is valid for any x > 0, given any  $z \in \mathbb{R}^k$  and  $y \in [k]$ , if  $Y \sim \sigma(z)$  then  $\mathbb{E}[\mathbb{I}\{Y \neq y\}] = \mathbb{P}(Y \neq y) = 1 - \sigma(z)_y \leq \ell^{\text{x-e}}(z, y)$ .

 $\tilde{\sigma}(z)_y = \max(\sigma(z)_y, p_{\min})$ . This adjustment gives a 'bounded cross-entropy' loss function  $\tilde{\ell}^{\text{x-e}}(z,y) = -\log(\tilde{\sigma}(z)_y)$  with range between 0 and  $\log(1/p_{\min})$ . Finally, re-scaling by  $1/\log(1/p_{\min})$  gives a loss function  $\tilde{\ell}_1^{\text{x-e}}$  with range [0,1] ready to be used in the PAC-Bayes bounds and training objectives discussed here. The latter  $(\tilde{\ell}_1^{\text{x-e}})$  is used as the surrogate loss for training in all our experiments with  $f_{\text{quad}}$ ,  $f_{\text{lambda}}$ , and  $f_{\text{classic}}$ .

## 5.1 Optimization problem

Optimization of  $f_{\text{quad}}$  and  $f_{\text{classic}}$  (Eq. (9) and Eq. (11)) entails minimizing over Q only, while optimization of  $f_{\text{lambda}}$  (Eq. (10)) is done by alternating minimization with respect to Q and  $\lambda$ , similar to the procedure that was used by Thiemann et al. (2017) in their experiments with SVMs. By choosing Q appropriately, in either case we use the pathwise gradient estimator (Price, 1958; Jankowiak and Obermeyer, 2018; Mohamed et al., 2020) as done by Blundell et al. (2015). In particular, assuming that  $Q = Q_{\theta}$  with  $\theta \in \mathbb{R}^q$  is such that  $h_W(\cdot)$  with  $W \sim Q_{\theta}$  ( $W \in \mathbb{R}^p$ ) has the same distribution as  $h_{f_{\theta}(V)}(\cdot)$  where  $V \in \mathbb{R}^{p'}$  is drawn at random from a fixed distribution  $P_V$  and  $f_{\theta} : \mathbb{R}^{p'} \to \mathbb{R}^p$  is a smooth map, an unbiased estimate of the gradient of the loss-map  $\theta \mapsto Q_{\theta}[\ell(h_{\bullet}(x), y)]$  at some  $\theta$  can be obtained by drawing  $V \sim P_V$  and calculating  $\frac{\partial}{\partial \theta} \ell(h_{f_{\theta}(V)}(x), y)$ , thereby reducing the efficient computation of the gradient to the application of the backpropagation algorithm on the map  $\theta \mapsto \ell(h_{f_{\theta}(v)}(x), y)$  at v = V.<sup>10</sup>

In our experiments the PAC-Bayes posterior is parametrized as a diagonal Gaussian distribution over weight space  $W = \mathbb{R}^p$ . Then a sample of the posterior can be obtained by sampling a standard Gaussian, shifting it by a mean vector  $\mu \in \mathbb{R}^p$  and scaling each coordinate by a corresponding standard deviation from the vector  $\sigma = (\sigma_i)_{i \in [p]} \in \mathbb{R}^p$ . We parameterise  $\sigma$  coordinatewise as  $\sigma = \log(1 + \exp(\rho))$  so  $\sigma$  is always non-negative. Following Blundell et al. (2015), the reparametrization we use is  $W = \mu + \sigma \odot V$  with appropriate distribution (Gauss or Laplace) for each coordinate of V, although other reparametrizations are possible (Osawa et al., 2019; Khan and Lin, 2017). Gradient updates are with respect to vectors  $\mu$  and  $\rho$ , as can be seen in Algorithm 1. Note that after sampling the weights, the gradients for the mean and standard deviation are shared and are exactly the gradients found by the usual backpropagation algorithm on a neural network. More specifically, to learn both the mean and the standard deviation we simply calculate the usual gradients found by backpropagation, and then scale and shift them as done by Blundell et al. (2015). Note that Algorithm 1 shows the procedure for optimising  $f_{\text{quad}}$  with Gaussian noise. The procedure with Laplace noise is similar. The procedure for  $f_{\text{classic}}$  is similar. The procedure

#### 5.2 Pinsker inequality and its refined version

We explain now the differences between the well-known Pinsker inequality and its refined version, which were used for deriving the PAC-Bayes inspired training objectives presented above, and are crucial to understand their differences. We refer the reader to Eq. (3) for the definition of the binary KL divergence, denoted  $kl(\cdot||\cdot)$ . The well-known Pinsker inequality

for  $f_{\text{lambda}}$  would be very similar except that  $f_{\text{lambda}}$  has the additional parameter  $\lambda$ .

<sup>10.</sup> Indeed,  $\frac{\partial}{\partial \theta} \int Q_{\theta}(dw) \ell(h_w(x), y) = \frac{\partial}{\partial \theta} \int P_V(dv) \ell(h_{f_{\theta}(v)}(x), y) = \int P_V(dv) \frac{\partial}{\partial \theta} \ell(h_{f_{\theta}(v)}(x), y)$ , where the interchange of the partial derivative and the integral is justified when the partial derivatives are integrable, which needs to be verified on a case-by-case basis. See e.g. Ruiz et al. (2016).

### **Algorithm 1** PAC-Bayes with Backprop (PBB)

```
Require:
     \mu_0
                                                                                                                                           ▶ Prior center parameters
                                                                                                                                    ▷ Prior scale hyper-parameter
      \rho_0
     Z_{1:n}

    ▷ Training examples (inputs + labels)

      \delta \in (0,1)
                                                                                                                                             \triangleright Confidence parameter
      \alpha \in (0,1), T
                                                                                                                        ▷ Learning rate; Number of iterations
Ensure: Optimal \mu \in \mathbb{R}^p, \rho \in \mathbb{R}^p
                                                                                                                                     > Posterior centers and scales
1: procedure PB_QUAD_GAUSS
                                                                                                                ▷ Set initial posterior center to prior center
          \mu \leftarrow \mu_0
3:
           \rho \leftarrow \rho_0
                                                                                                                    ▷ Set initial posterior scale to prior scale
           for t \leftarrow 1 : T do
 4:
                                                                                                                                      ▶ Run SGD for T iterations.
 5:
                Sample V \sim \mathcal{N}(0, I)
 6:
                W = \mu + \log(1 + \exp(\rho)) \odot V
 7:
                f = f_{\text{quad}}(Z_{1:n}, W, \mu, \rho, \mu_0, \rho_0, \delta)
                SGD gradient step using \begin{bmatrix} \nabla_{\mu} f \\ \nabla_{\rho} f \end{bmatrix}, \nabla_{\mu} f = \frac{\partial f}{\partial W} + \frac{\partial f}{\partial \mu}, \nabla_{\rho} f = \frac{\partial f}{\partial W} \cdot \frac{V}{1 + \exp(-\rho)} + \frac{\partial f}{\partial \rho}
8:
9:
           end for
10:
           return \mu, \rho
11: end procedure
```

reads:

$$kl(\hat{p}||p) \ge 2(p-\hat{p})^2 \quad \text{for } \hat{p}, p \in (0,1),$$
 (12)

while the refined Pinsker inequality takes the form:

$$kl(\hat{p}||p) \ge \frac{(p-\hat{p})^2}{2n}$$
 for  $\hat{p}, p \in (0,1), \ \hat{p} < p.$  (13)

One can compare these two inequalities, to find regime of  $p, \hat{p}$  in which one is better than the other. The result of the comparison is that Eq. (12) (used in  $f_{\text{classic}}$ ) is tighter whenever p > 1/4, and Eq. (13) (used in  $f_{\text{quad}}$ ) is tighter whenever p < 1/4. They match if p = 1/4.

### 5.3 The choice of the PAC-Bayes prior distribution

We experiment both with priors centered at randomly initialised weights and priors learnt by empirical risk minimisation using the surrogate loss on a subset of the dataset which is independent of the subset used to compute the risk certificate. Note that all n training data are used by the learning algorithm ( $n_0$  examples used to build the prior, n to learn the posterior and  $n - n_0$  to evaluate the risk certificate). This is to avoid needing differentially private arguments to justify learning the prior (Dziugaite and Roy, 2018). Since the posterior is initialised to the prior, the learnt prior translates to the posterior being initialised to a large region centered at the empirical risk minimiser. Similar approaches for building data-dependent priors have been considered before in the PAC-Bayesian literature (Ambroladze et al., 2007; Parrado-Hernández et al., 2012).

For our PAC-Bayes prior over weights we experiment with Gaussian and with Laplace distributions. In each case, the PAC-Bayes posterior learnt by PBB is of the same kind (Gaussian or Laplace) as the prior. Next we give formulas for computing the KL term in our training objectives for each of these distributions.

#### 5.3.1 FORMULAS FOR THE KL: LAPLACE AND GAUSSIAN

The Laplace density with mean parameter  $\mu \in \mathbb{R}$  and with variance b > 0 is:

$$p(x) = (2b)^{-1} \exp\left(-\frac{|x-\mu|}{b}\right).$$

The KL divergence for two Laplace distributions is

$$KL(Lap(\mu_1, b_1) || Lap(\mu_0, b_0)) = \log(\frac{b_0}{b_1}) + \frac{|\mu_1 - \mu_0|}{b_0} + \frac{b_1}{b_0} e^{-|\mu_1 - \mu_0|/b_1} - 1.$$
 (14)

For comparison, recall that the Gaussian density with mean parameter  $\mu \in \mathbb{R}$  and variance b > 0 has the following form:

$$p(x) = (2\pi b)^{-1/2} \exp\left(-\frac{(x-\mu)^2}{2b}\right).$$

The KL divergence for two Gaussian distributions is

$$KL(Gauss(\mu_1, b_1) || Gauss(\mu_0, b_0)) = \frac{1}{2} \left( \log(\frac{b_0}{b_1}) + \frac{(\mu_1 - \mu_0)^2}{b_0} + \frac{b_1}{b_0} - 1 \right).$$
 (15)

The formulas (14) and (15) above are for the KL divergence between one-dimensional Laplace or Gaussian distributions. It is straightforward to extend them to multi-dimensional product distributions, corresponding to random vectors with independent components, as in this case the KL is equal to the sum of the KL divergences of the components. Note that formula (14) could seem to pose a challenge during gradient descent optimization due to the presence of the absolute value. However, auto-differentiation packages solve this by calculating left or right derivatives which are defined in every case.

### 6. Computing risk certificates

After optimising the distribution over network weights through the previously presented training objectives, we compute a risk certificate on the error of the stochastic predictor, following the procedure of Langford and Caruana (2001). This uses the PAC-Bayes-kl theorem. First we describe how to invert the binary KL (defined in Eq. (3)) with respect to its second argument. For  $x \in [0,1]$  and  $b \in [0,\infty)$ , we define:

$$f^*(x, b) = \sup\{y \in [x, 1] : \text{kl}(x||y) \le b\}.$$

This is easily seen to be well-defined. Furthermore, the crucial property that we rely on is that  $k(x||y) \le b$  holds precisely when  $y \le f^*(x,b)$ .

Note that the function  $f^*$  provides a way for computing an upper bound on Q[L] based on the PAC-Bayes-kl bound (given in Eq. (4)): For any confidence  $\delta \in (0,1)$ , with probability at least  $1-\delta$  over size-n random samples S we have:

$$Q[L] \le f^* \left( Q[\hat{L}_S], \frac{\mathrm{KL}(Q||Q^0) + \log(\frac{2\sqrt{n}}{\delta})}{n} \right).$$

At this point, as noted by Langford and Caruana (2001), the difficulty is evaluating  $Q[\hat{L}_S]$ . This quantity is not computable. Since  $f^*$  is a monotonically increasing function of its first argument (when fixing the second argument), it suffices to upper-bound  $Q[\hat{L}_S]$ .

### 6.1 Estimating the empirical loss via Monte Carlo sampling

In fact,  $f^*$  is also used to estimate the empirical term  $Q[\hat{L}_S]$  by random weight sampling: If  $W_1, \ldots, W_m \sim Q$  are i.i.d. and  $\hat{Q}_m = \sum_{j=1}^m \delta_{W_j}$  is the empirical distribution, then for any  $\delta' \in (0,1)$ , with probability at least  $1 - \delta'$  we have  $\text{kl}(\hat{Q}_m[\hat{L}_S] || Q[\hat{L}_S]) \leq m^{-1} \log(2/\delta')$  (see Langford and Caruana, 2001, Theorem 2.5), hence by the inversion formula:

$$Q[\hat{L}_S] \le f^* \Big( \hat{Q}_m[\hat{L}_S], \frac{1}{m} \log(\frac{2}{\delta'}) \Big).$$

This expression can be applied to upper-bound  $Q[\hat{L}_S^{01}]$  or  $Q[\hat{L}_S^{\text{x-e}}]$  by setting the underlying loss function to be the 01 (classification) loss or the cross-entropy loss, respectively. This estimation is valid with high probability (of at least  $1 - \delta'$ ) over random weight samples.

The latter expression also can be combined with any of the PAC-Bayes bounds presented in Section 3 to upper-bound the loss  $Q_S[L]$  by a computable expression. Just to illustrate, combining with the classical PAC-Bayes bound we would get the following risk bound:

$$Q_S[L] \le f^* \left( \hat{Q}_m[\hat{L}_S], \frac{1}{m} \log(\frac{2}{\delta'}) \right) + \sqrt{\frac{\text{KL}(Q_S || Q^0) + \log(\frac{2\sqrt{n}}{\delta})}{2n}}$$

which holds with probability at least  $1-\delta-\delta'$  over random size-n data samples S and size-m weight samples  $W_1, \ldots, W_m \sim Q_S$ . The parameter  $\delta \in (0,1)$  quantifies the confidence over random data samples, and  $\delta' \in (0,1)$  the confidence over random weight samples.

As we said before, our evaluation of risk certificates was based on the PAC-Bayes-kl bound. The next subsection fills the details.

### 6.2 Final expression for evaluating the risk certificate

In our experiments we evaluate the risk certificates (risk upper bounds) for the cross-entropy loss ( $\ell^{\text{x-e}}$ ) and the 0-1 loss ( $\ell^{01}$ ), respectively, computed using the PAC-Bayes-kl bound and Monte Carlo weight sampling. For any  $\delta, \delta' \in (0,1)$ , with probability at least  $1 - \delta - \delta'$  over random size-n data samples S and size-m weight samples  $W_1, \ldots, W_m \sim Q_S$  we have:

$$Q[L] \le f^* \left( f^* \left( \hat{Q}_m[\hat{L}_S], \frac{1}{m} \log(\frac{2}{\delta'}) \right), \frac{\mathrm{KL}(Q \| Q^0) + \log(\frac{2\sqrt{n}}{\delta})}{n} \right).$$

In our experiments we used a numerical implementation of the kl inversion  $f^*$  and the upper bound just shown to evaluate risk certificates for the stochastic predictors corresponding to the distributions over weights obtained by our training methods.

## 7. Experimental results

We performed a series of experiments on MNIST and CIFAR-10 to thoroughly investigate the training objectives presented before with regards to their ability to give self-certified predictors. Specifically, we empirically evaluate the two proposed training objectives  $f_{\text{quad}}$  and  $f_{\text{lambda}}$  of Eq. (9) and Eq. (10), and compare these to  $f_{\text{classic}}$  of Eq. (11) and  $f_{\text{bbb}}$  of Eq. (8). When possible, we also compare to empirical risk minimisation ( $f_{\text{erm}}$ ) with dropout. In all experiments, training objectives are compared under the same conditions, i.e. weight

initialisation, prior, optimiser (vanilla SGD with momentum) and network architecture. The code for our experiments is publicly available 11 in PyTorch.

#### 7.1 Choice of distribution over weights

We studied Gaussian and Laplace distributions over the model weights. The PAC-Bayes posterior distribution Q is learned by optimizing a PBB training objective, and is of the same kind as the PAC-Bayes prior (Gaussian or Laplace) in each case.

We also tested in our experiments both data-free random priors (with randomness in the initialization of the weights) and data-dependent priors. In both cases, the center parameters  $\mu_0$  of the prior were initialised randomly from a truncated centered Gaussian distribution with standard deviation set to  $1/\sqrt{n_{\rm in}}$ , where  $n_{\rm in}$  is the dimension of the inputs to a particular layer, truncating at  $\pm 2$  standard deviations. The main difference between our data-free and data-dependent priors is that, after initialisation, the center parameters of data-dependent priors are optimised through ERM on a subset of the training data (50% if not indicated otherwise), while we simply use the initial random weights in the case of data-free priors. The prior scale parameters  $\rho_0$  are set to the constant scale hyper-parameter. The posterior Q is always initialised at the prior (both center and scale parameters). This means that the posterior center  $\mu$  is initialised at the empirical risk minimiser in the case of data-dependent priors, and to the initial random weights in the case of data-free priors. We find in our experiments that the prior can be over-fitted easily. To avoid this, we use dropout during the learning process (exclusive to learning the prior, not the posterior).

#### 7.2 Experimental setup

All risk certificates were computed using the the PAC-Bayes-kl inequality, as explained in Section 6, with  $\delta = 0.025$  and  $\delta' = 0.01$  and m = 150.000 Monte Carlo model samples, as done by Dziugaite and Roy (2017). The same confidence  $\delta$  was used in all the PBB training objectives ( $f_{\rm quad}$ ,  $f_{\rm lambda}$ ,  $f_{\rm classic}$ ). Input data was standardised.

#### 7.2.1 Hyperparameter selection

For all experiments we performed a grid search over all hyper-parameters and selected the run with the best risk certificate on 0-1 error<sup>12</sup> (evaluated as explained in Section 6). We elaborate more on the use of PAC-Bayes bounds for model selection in the next subsection. We did a grid sweep over the prior distribution scale hyper-parameter (i.e. standard deviation  $\sigma_0$ ) with values in [0.1, 0.05, 0.04, 0.03, 0.02, 0.01, 0.005]. We observed that higher variance values lead to instability during training and lower variance does not explore the weight space. For the SGD with momentum optimizer we performed a grid sweep over learning rate in [1e-3, 5e-3, 1e-2] and momentum in [0.95, 0.99]. We found that learning rates higher than 1e-2 caused divergence in training and learning rates lower than 5e-3 converged slowly. We also found that the best optimiser hyper-parameters for building

<sup>11.</sup> Code available at https://github.com/mperezortiz/PBB

<sup>12.</sup> Note that if we use a total of C hyperparameter combinations, the union bound correction would add no more than  $\log(C)/30000$  to the PAC-Bayes-kl upper bound. Even with say  $C=42\mathrm{M}$  (forty two million), the value of our risk certificates, computed via kl inversion, will not be impacted significantly. The reader can be assured that we used much less than 42M hyperparameter combinations.

the data-dependent prior differ from those selected for optimising the posterior. Because of this, we also performed a grid sweep over the learning rate and momentum used for learning the data-dependent prior (testing the same values as before). The dropout rate used for learning the prior was selected from [0.0, 0.05, 0.1, 0.2, 0.3]. All training objectives derived from PAC-Bayes bounds used the 'bounded cross-entropy' function as surrogate loss during training, for which we enforced boundedness by restricting the minimum probability (see Section 5). We observed that the value  $p_{\min} = 1e - 5$  performed well. Values higher than 1e-2 distorts the input to loss function and leads to higher training loss. The lambda value in  $f_{\text{lambda}}$  was initialised to 1.0 (as done by Thiemann et al., 2017) and optimized using alternate minimization using SGD with momentum, using the same choice of learning rate and momentum as for the posterior optimisation. Notice that  $f_{\text{bbb}}$  requires an additional sweep over a KL trade-off coefficient, which was done with values in  $[1e-5, 1e-4, \ldots, 1e-1]$ , see Blundell et al. (2015).

For ERM, we used the same range for optimising the learning rate, momentum and dropout rate. However, given that in this case we do not have a risk certificate we need to set aside some data for validation and hyper-parameter tuning. We set 4% of the data as validation in MNIST (2400 examples) and 5% in the case of CIFAR-10 (2500 examples). At this time we have not done model selection with a risk bound for this ERM point estimator model, since to the best of our knowledge those bounds are notoriously vacuous and we are not aware of any empirical evidence that they could be used for model selection.

#### 7.2.2 Predictors and metrics reported

For all methods, we compare three different prediction strategies using the final model weights: i) stochastic predictor, randomly sampling fresh model weights for each test example; ii) deterministic predictor, using exclusively the posterior mean; iii) ensemble predictor, as done by Blundell et al. (2015), in which majority voting is used with the predictions of a number of model weight samples, in our case 100. We report the test cross entropy loss (x-e) and 0-1 error of these predictors. We also report a series of metrics at the end of training (train empirical risk using cross-entropy  $Q[\hat{L}_S^{\text{x-e}}]$  and 0-1 error  $Q[\hat{L}_S^{01}]$  and KL divergence between posterior and prior) and the risk certificate (obtained via PAC-Bayes-kl inversion) for the stochastic predictor ( $\ell^{\text{x-e}}$  for cross-entropy loss and  $\ell^{01}$  for 0-1 loss).

## 7.2.3 Architectures

For MNIST, we tested both a fully connected neural network (FCN) with 4 layers (including input and output) and 600 units per layer, as well as a convolutional neural network (CNN) with 4 layers (two convolutional, two fully connected). For the latter, we learn a distribution over the convolutional kernels. We trained our models using the standard MNIST dataset split of 60000 training examples and 10000 test examples. For CIFAR-10, we tested three convolutional architectures (one with a total of 9 layers with learnable parameters and the other two with 13 and 15 layers) with standard CIFAR-10 data splits. ReLU activations were used in each hidden layer for both datasets. Both for learning the posterior and the prior, we ran the training for 100 epochs (however we observed that methods converged around 70). We used a training batch size of 250 for all the experiments.

### 7.3 Hyper-parameter and architecture search through PAC-Bayes bounds

We show now that PAC-Bayes bounds can be used not only as training objectives to guide the optimisation algorithm but also for model selection. Specifically, Figure 1 compares the PAC-Bayes-kl bound for cross-entropy and 0-1 losses (x-axis) to the test 0-1 error for the stochastic predictor (y-axis, top row) and deterministic predictor (y-axis, bottom row) for more than 600 runs from the hyper-parameter grid search performed for  $f_{\text{quad}}$  with a CNN architecture and a data-dependent Gaussian prior on MNIST. We do a grid search over 6 hyper-parameters: prior scale, dropout rate, and the learning rate and momentum both for learning the prior and the posterior. To depict a larger range of performance values (thus avoiding only showing the risk and performance for relatively accurate classifiers) we use here a reduced training set for these experiments (i.e. 10% of training data from MNIST). The test set is maintained. The results show a clear positive correlation between the risk certificate and test set 0-1 error of the stochastic predictor, especially for the risk certificate of the 0-1 error, as expected. The results are obviously not as positive for the test 0-1 error of the deterministic predictor (since the bound is on the stochastic predictor), but there still exist a linear trend. While the plots also show heteroskedasticity (there is a noticeable increase of variability towards the right side of the x-axis) the crucial observation is that for small error values the corresponding values of the risk certificate are reasonable stable. It is worth keeping in mind, however, that bounds generally get weaker with higher error values.

Figure 2 shows a different experiment regarding model selection using MNIST and a fully connected architecture. In this case, we fix the hyperparameters and run several versions of the network with different number of layers and neurons per layer. All the networks are trained in the exact same way using  $f_{\rm quad}$ . The linear trend between the risk certificate under  $\ell^{01}$  and the test 0-1 error further validates the usefulness of the risk certificate under  $\ell^{01}$  for model selection.

Motivated by the results shown in Figure 1 and Figure 2, where it is shown that the bound could potentially be used for model selection, we use the risk certificate with  $\ell^{01}$  (evaluated as explained in Section 6) for hyper-parameter tuning in all our subsequent experiments. Note that the advantage in this case is that our approach obviates the need of a held-out set of examples for hyper-parameter tuning.

### 7.4 Comparison of different training objectives and priors

We first present a comparison of the four considered training objectives on MNIST using Gaussian distributions over weights. Table 1 shows the results for the two architectures previously described for MNIST (FCN and CNN) and both data-free and data-dependent priors (referred to as Rand.Init. and Learnt, respectively). We also include the results obtained by standard ERM using the cross-entropy loss, for which part of the table can not be completed (e.g. risk certificates). The last column of the table shows the test set 0-1 error of the prior mean deterministic predictor (column named Prior). We also report the test set performance for the stochastic predictor (Stch. pred.), the posterior mean deterministic predictor (Det. pred.) and the ensemble predictor (Ens pred.). For all the reported results and tables, we highlight the best risk certificate and stochastic test set error in bold face and the second best is highlighted in italics.

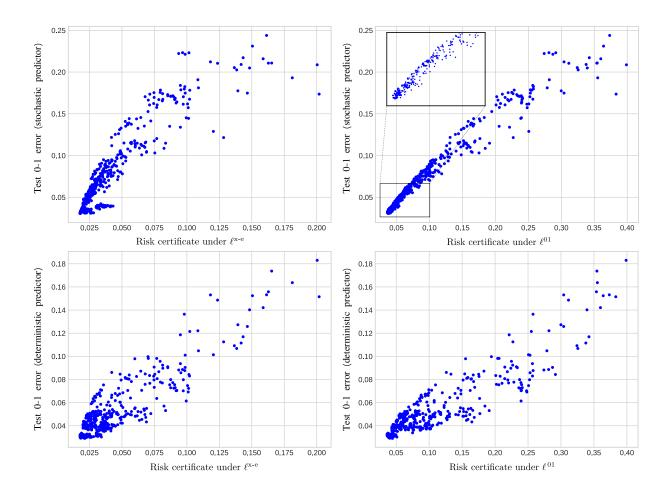


Figure 1: Model selection results from more than 600 runs with different hyper-parameters. The architecture used is a CNN with Gaussian data-dependent priors. We use a reduced subset of MNIST for these experiments (10% of training data). The plots show both risk certificates and the test 0-1 error of the stochastic and deterministic predictors.

An important note is that we used the risk certificates for model selection for all training objectives, including  $f_{\rm bbb}$  (with the sole exception of  $f_{\rm erm}$ , for which we used a validation set due to the reasons discussed in Section 7.2.1). The KL trade-off coefficient included in  $f_{\rm bbb}$  (Blundell et al., 2015) relaxes the importance given to the prior in the optimisation, but obviously not in the computation of the risk certificate, which in practice means that larger KL attenuating coefficients will lead to worse risk certificates. Because of this, in all cases, the model selection strategy chose the lowest value (namely, 0.1) for the KL attenuating coefficient for  $f_{\rm bbb}$ , meaning there are cases in which  $f_{\rm bbb}$  obtained better test set performance than the ones we report in this table, but much looser risk certificates. We present more experiments on this in the next subsection where we experiment with the KL attenuating trick.

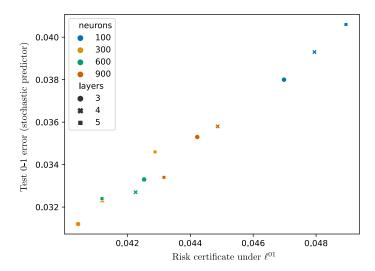


Figure 2: Risk certificate under  $\ell^{01}$  vs test 0-1 error on MNIST for a set of fully connected architectures (varying the number of layers and number of neurons per layer).

	Setup		Risk	cert.	& Tr	ain metr	ics	Stch.	pred.	Det.	Det. pred. Ens. pre		pred.	Prior
Arch.	Prior	Obj.	ℓ <sup>x-e</sup>	$\ell^{01}$	KL/n	$Q[\hat{L}_S^{ ext{x-e}}]$	$Q[\hat{L}_S^{01}]$	х-е	01 err.	х-е	01 err.	х-е	01 err.	01 err.
		$f_{ m quad}$	.2033	.3155	.1383	.0277	.0951	.0268	.0921	.0137	.0558	.0007	.0572	.8792
	Rand.Init.	$f_{\rm lambda}$	.2326	.3275	.1856	.0218	.0742	.0211	.0732	.0077	.0429	.0004	.0448	.8792
	(Gaussian)	$f_{\rm classic}$	.1749	.3304	.0810	.0433	.1531	.0407	.1411	.0204	.0851	.0009	.0868	.8792
		$f_{ m bbb}$	.5163	.5516	.6857	.0066	.0235	.0088	.0293	.0038	.0172	.0003	.0178	.8792
FCN		$f_{ m quad}$	.0146	.0279	.0010	.0092	.0204	.0084	.0202	.0032	.0186	.0002	.0189	.0202
	Learnt	$f_{\rm lambda}$	.0201	.0354	.0054	.0073	.0178	.0082	.0196	.0071	.0185	.0001	.0185	.0202
	(Gaussian)	$f_{\rm classic}$	.0141	.0284	.0001	.0115	.0247	.0101	.0230	.0089	.0189	.0002	.0191	.0202
		$f_{ m bbb}$	.0788	.0968	.0704	.0025	.0090	.0063	.0179	.0066	.0153	.0001	.0153	.0202
	-	$f_{ m erm}$	-	-	-	.0004	.0007	-	-	.0101	.0152	-	-	-
		$f_{ m quad}$	.1453	.2165	.1039	.0157	.0535	.0143	.0513	.0062	.0257	.0003	.0261	.9478
	Rand.Init.	$f_{\rm lambda}$	.1583	.2202	.1256	.0126	.0430	.0109	.0397	.0056	.0207	.0003	.0211	.9478
	(Gaussian)	$f_{\rm classic}$	.1260	.2277	.0622	.0273	.0932	.0253	.0869	.0111	.0425	.0006	.0421	.9478
		$f_{ m bbb}$	.3400	.3645	.3948	.0034	.0120	.0039	.0154	.0016	.0088	.0001	.0092	.9478
CNN		$f_{ m quad}$	.0078	.0155	.0001	.0058	.0127	.0045	.0104	.0003	.0105	.0001	.0104	.0104
	Learnt	$f_{\rm lambda}$	.0095	.0186	.0010	.0051	.0123	.0044	.0106	.0047	.0098	.0000	.0100	.0104
	(Gaussian)	$f_{\rm classic}$	.0083	.0166	.0000	.0064	.0139	.0049	.0123	.0048	.0103	.0001	.0103	.0104
		$f_{ m bbb}$	.0447	.0538	.0398	.0012	.0042	.0040	.0104	.0043	.0082	.0002	.0082	.0104
	-	$f_{ m erm}$	-	-	-	.0003	.0004	-	-	.0081	.0092	-	-	-

Table 1: Train and test set metrics on MNIST using Gaussian distributions over weights. The table includes two architectures (FCN and CNN), two priors (a data-free prior centered at the randomly initialised weights, and a data-dependent prior learnt on a subset of the dataset) and four training objectives. The best risk certificate and stochastic test set error are highlighted in bold face, while second best is highlighted in italics.

The findings from our experiments on MNIST, reported in Table 1 and Figure 3, are as follows: i)  $f_{\rm quad}$  achieves consistently the best risk certificates for 0-1 error (see  $\ell^{01}$ ) in all experiments, providing as well better test performance than  $f_{\rm classic}$ , as observed when

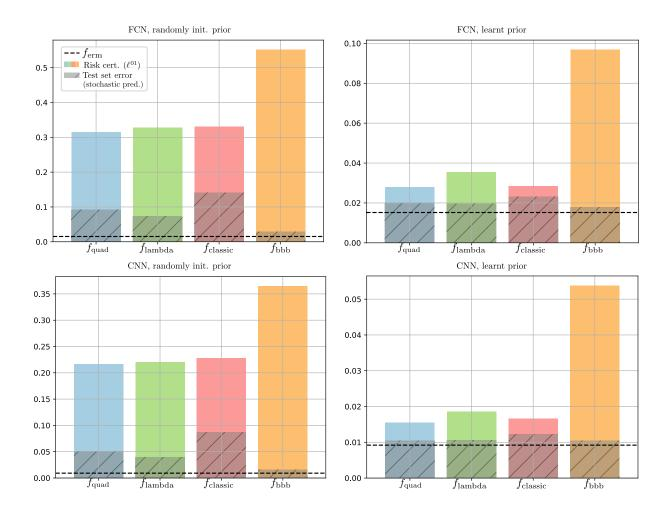


Figure 3: Bar plots of results across different architectures, priors and training objectives for MNIST. The bottom shaded areas correspond to the test set 0-1 error of the stochastic classifier. The coloured areas on top correspond to the risk certificate. The horizontal dashed line corresponds to the test set 01 error of  $f_{\rm erm}$ , i.e. the deterministic classifier learnt by empirical risk minimisation of the surrogate loss on the whole training set (shown for comparison purposes).

comparing the 0-1 loss of the stochastic predictors. ii) Based on the results of the stochastic predictor,  $f_{\text{lambda}}$  is the best PAC-Bayes inspired objective in terms of test performance, although the risk certificates are generally less tight. iii) In most cases, the stochastic predictor does not worsen the performance of the prior mean predictor, improving it very significantly for random data-free priors (i.e. Rand.Init). iv) The mean of the weight distribution is also improved, as shown by comparing the results of the deterministic predictor (Det. pred.), corresponding to the posterior mean, with the prior mean predictor. The ensemble predictor also generally improves on the prior. v) The improvements brought by data-dependent priors (labelled as "Learnt" in the table) are consistent across the two archi-

tectures, showing better test performance and risk certificates (although the use of data-free priors still produced non-vacuous risk certificates). vi) The application of PBB is successful not only for learning fully connected layers but also for learning convolutional ones. The improvements in performance and risk certificates that the use of a CNN brings are also noteworthy. vii) The proposed PAC-Bayes inspired learning strategies show competitive performance (specially when using data-dependent priors) when compared to the Bayesian inspired  $f_{\rm bbb}$  and the widely-used  $f_{\rm erm}$ . Besides this comparable test set performance, our training methods also provide risk certificates with tight values.

We now compare our results to those reported before in the PAC-Bayes literature for MNIST. Note that in this case there are differences regarding optimiser, prior chosen and weight initialisation (however, the neural network architecture used is the same, FCN as described in this paper). Dziugaite and Roy (2018) implemented a version of  $f_{\text{classic}}$  and the bound of Lever et al. (2013) for comparison. We compare the results reported by them with the results of training with our two training objectives  $f_{\text{quad}}$  and  $f_{\text{lambda}}$ , and with  $f_{\text{classic}}$  (optimized as per our  $f_{\text{quad}}$  and  $f_{\text{lambda}}$ ). These results are presented in Table 2.

Method	Stch. Pred. 01 Err	Risk certificate $\ell^{01}$
D&R 2018 ( $\tau = 3e + 3$ )	0.1200	0.2100
D&R 2018 ( $\tau = 1e + 5$ )	0.0600	0.6500
Lever et al. 2013 ( $\tau = 3e + 3$ )	0.1200	0.2600
Lever et al. 2013 ( $\tau = 1e + 5$ )	0.0600	1.0000
pb_quad	0.0202	0.0279
pb_lambda	0.0196	0.0354
pb_classic	0.0230	0.0284

Table 2: Comparison of test set 0-1 error for the stochastic predictor and risk certificate for standard MNIST dataset. We compare here our results for the FCN with data-dependent priors to previous published work. All methods use data-dependent priors (albeit different ones) and exactly the same architecture.

The hyperparameter  $\tau$  in both Dziugaite and Roy (2018) and Lever et al. (2013) controls the temperature of a Gibbs distribution with unnormalized density  $e^{-\tau \hat{L}_S(w)}$  with respect to some fixed measure on weight space. In the table we display only the two values of their  $\tau$  parameter which achieve best test set error and risk certificate. We note that the best values reported by Dziugaite and Roy (2018) correspond to test accuracy of 94% or 93% while in those cases their risk certificates (0.650 or 0.350, respectively), although non-vacuous, were far from being tight. On the other hand, the tightest value of their risk bound (0.21) only gives an 88% accuracy. In contrast, our PBB methods achieve close to 98% test accuracy (or 0.0202 test error). At the same time, as noted above, our risk certificate (0.0279) is much tighter than theirs (0.210), meaning that our training scheme (not only training objectives but also prior) are a significant improvement with respect to theirs (an order of magnitude tighter). Even more accurate predictors and tighter bounds are achieved by the CNN architecture, as shown in Table 1.

### 7.5 KL attenuating trick

As many works have pointed out before (and we have observed in our experiments), the problem with all the four presented training objectives is that the KL term tends to dominate and most of the work in training is targeted at reducing it, which effectively means often the posterior cannot move far from the prior. To address this issue, distribution-dependent (Lever et al., 2013) or data-dependent (Dziugaite and Roy, 2018) priors have been used in the literature. Another approach to address this is to add a coefficient that controls the influence of the KL in the training objective (Blundell et al., 2015). This means that in the case of  $f_{\text{bbb}}$  we could see marginal decrease in the KL divergence during the course of training (specially given small KL attenuating coefficients) and the solution it returns is expected to be similar to that returned simply using ERM with cross-entropy. However, this also has its effects on the risk certificate. To show these effects, we run all four training objectives with a KL penalty of 0.0001 during training and report the results in Table 3. For simplicity, only a CNN architecture is considered in this experiment. What we can see comparing these results to the ones reported in Table 1 is that while the 0-1 error for the stochastic classifier decreases, the KL term increases and so does the final risk certificate. Practitioners may want to consider this trade-off between test set performance and tightness of the risk certificates.

Setup		Risk	cert.	& Tr	ain metr	1 1		Ens.	pred.	Prior			
Arch. & Prior	Obj.	ℓ <sup>x-e</sup>	$\ell^{01}$	KL/n	$Q[\hat{L}_S^{\text{x-e}}]$	$Q[\hat{L}_S^{01}]$	х-е	01  err.	х-е	01 err.	х-е	01  err.	01 err.
CNN	$f_{ m quad}$	.2292	.2824	.2174	.0097	.0330	.0084	.0305	.0042	.0193	.0002	.0201	.9478
Rand.Init	$f_{\rm lambda}$	.2840	.3241	.3004	.0066	.0225	.0058	.0222	.0039	.0144	.0002	.0148	.9478
(KL	$f_{\rm classic}$	.2297	.2846	.2167	.0101	.0344	.0096	.0343	.0047	.0208	.0002	.0216	.9478
attenuating)	$f_{ m bbb}$	.4815	.4974	.6402	.0024	.0082	.0035	.0107	.0024	.0082	.0000	.0079	.9478
CNN	$f_{ m quad}$	.0191	.0296	.0104	.0030	.0087	.0033	.0101	.0000	.0095	.0000	.0096	.0104
Learnt	$f_{\rm lambda}$	.0245	.0354	.0162	.0025	.0076	.0031	.0092	.0040	.0092	.0000	.0095	.0104
(KL	$f_{\rm classic}$	.0187	.0296	.0100	.0031	.0089	.0037	.0106	.0043	.0095	.0001	.0095	.0104
attenuating)	$f_{ m bbb}$	.0470	.0557	.0421	.0012	.0041	.0034	.0096	.0025	.0085	.0001	.0083	.0104

Table 3: Train and test set results on MNIST using Gaussian distributions over weights and a penalty on the KL of 0.001 for all training objectives. Only a CNN architecture is considered.

#### 7.6 Laplace weight distributions

We experimented with both Laplace and Gaussian distributions over weights. The results are presented in Table 4. Comparing these to the results with Gaussian weight distributions from Table 1, we did not observe significant and consistent differences in terms of risk certificates and test set error between the two kinds of prior/posterior distributions. The distribution to use could be problem-dependent, but we found that both Gaussian and Laplace distributions achieve good risk certificates and test set performance.

Figure 4 shows a summary of all the results obtained for MNIST (i.e. results reported in Table 1 and Table 4). This shows clearly the differences between the three training objectives:  $f_{\text{lambda}}$  tends to lead generally to the lowest test set error, but worse risk certificates than  $f_{\text{quad}}$ , and  $f_{\text{classic}}$  leads to the worse test set performance and looser bounds. Thus,

Setup			Risk	Risk cert. & Train metrics					Stch. pred. De		pred.	Ens. pred.		Prior
Arch.	prior	Obj.	ℓ <sup>x-e</sup>	$\ell^{01}$	KL/n	$Q[\hat{L}_S^{\text{x-e}}]$	$Q[\hat{L}_S^{01}]$	х-е	01 err.	х-е	01 err.	х-е	01 err.	01 err.
		$f_{ m quad}$	.1548	.2425	.1024	.0207	.0709	.0190	.0677	.0113	.0429	.0004	.0436	.9478
	Rand.Init.	$f_{ m lambda}$	.1844	.2540	.1489	.0147	.0496	.0131	.0461	.0096	.0310	.0003	.0312	.9478
	(Laplace)	$f_{\rm classic}$	.1334	.2489	.0610	.0322	.1101	.0296	.1014	.0208	.0719	.0007	.0695	.9478
CNN		$f_{ m bbb}$	.4280	.4487	.5385	.0031	.0107	.0038	.0139	.0006	.0096	.0001	.0090	.9478
CIVIN		$f_{ m quad}$	.0085	.0167	.0004	.0056	.0126	.0043	.0098	.0011	.0103	.0001	.0103	.0104
	Learnt	$f_{ m lambda}$	.0119	.0216	.0025	.0049	.0118	.0041	.0106	.0052	.0103	.0003	.0100	.0104
	(Laplace)	$f_{\rm classic}$	.0076	.0155	.0000	.0060	.0131	.0046	.0107	.0015	.0105	.0001	.0106	.0104
		$f_{ m bbb}$	.0737	.0866	.0673	.0019	.0062	.0031	$\boldsymbol{.0092}$	.0013	.0093	.0001	.0091	.0104

Table 4: Train and test set results on MNIST using Laplace distributions over weights. For simplicity, only a CNN architecture is considered here.

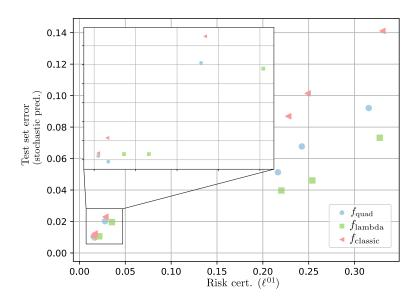


Figure 4: Scatter plot of the results obtained for MNIST using different training objectives. The x-axis represents the risk certificate on the 01 loss and the y-axis the test set 01 loss achieved by the stochastic classifier.

 $f_{\text{quad}}$  gives a reasonable trade-off between test set performance and tight risk certificates. The general trend of the relationship shows a slight curvature, as also seen in Figure 1.

#### 7.7 CIFAR-10 with larger architectures

We evaluate now our training objectives on CIFAR-10 using deep CNN architectures. Note that this is a much larger scale experiment than the ones presented before (15 layers with learnable parameters vs 4). As far as we know, we are the first to evaluate PAC-Bayes inspired training objectives in such deep architectures. The results are presented in Table 5 and Figure 5 for three architectures (with 9, 13 and 15 layers, with around 6M, 10M and 13M parameters, respectively). Note, however, that the number of parameters is doubled for our probabilistic neural networks. We also experiment with using different amount of

	Setup		Risl	cert.	& Tr	ain metr	ics	Stch.	pred.	Det.	pred.	Ens.	pred.	Prior
Arch.	Prior	Obj.	ℓ <sup>x-e</sup>	$\ell^{01}$	KL/n	$Q[\hat{L}_S^{\text{x-e}}]$	$Q[\hat{L}_S^{01}]$	х-е	01 err.	х-е	01 err.	х-е	01 err.	01 err.
	Learnt	$f_{ m quad}$	.1296	.3034	.0089	.0868	.2428	.0903	.2452	.0726	.2439	.0024	.2413	.2518
	(50% data)	$f_{\rm lambda}$	.1742	.3730	.0611	.0571	.2108	.0689	.2307	.0609	.2225	.0018	.2133	.2518
		$f_{ m classic}$	.1173	.2901	.0035	.0903	.2511	.0931	.2537	.0952	.2437	.0025	.2332	.2518
CNN	(data)	$f_{ m bbb}$	.8096	.8633	1.5107	.0239	.0926	.0715	.2198	.0735	.2160	.0017	.2130	.2518
(9 layers)	Learnt	$f_{ m quad}$	.1017	.2502	.0026	.0796	.2179	.0816	.2137	.0928	.2137	.0023	.2100	.2169
	(70%	$f_{\rm lambda}$	.1414	.3128	.0307	.0630	.2022	.0708	.2081	.0767	.2061	.0021	.2049	.2169
	data)	$f_{ m classic}$	.0957	.2377	.0004	.0851	.2223	.0862	.2161	.0827	.2167	.0021	.2135	.2169
	data)	$f_{ m bbb}$	.6142	.6965	.8397	.0212	.0822	.0708	.1979	.0562	.1992	.0019	.1944	.2169
	-	$f_{ m erm}$	-	-	-	.0355	.0552	-	-	.1400	.1946	-	-	-
	Learnt	$f_{ m quad}$	.0821	.2256	.0042	.0577	.1874	.0585	.1809	.0519	.1788	.0011	.1783	.1914
	(50% data)	$f_{\rm lambda}$	.1163	.2737	.0272	.0491	.1741	.0516	.1740	.0466	.1726	.0015	.1690	.1914
		$f_{ m classic}$	.0757	.2127	.0009	.0635	.1936	.0622	.1880	.0592	.1810	.0017	.1816	.1914
CNN		$f_{ m bbb}$	.6787	.7566	.9999	.0250	.0924	.0505	.1676	.0422	.1646	.0011	.1614	.1914
(13	Learnt (70% data)	$f_{ m quad}$	.0659	.1832	.0015	.0519	.1608	.0517	.1568	.0421	.1553	.0010	.1546	.1587
layers)		$f_{\rm lambda}$	.0896	.2177	.0145	.0449	.1499	.0479	.1541	.0604	.1522	.0011	.1507	.1587
		$f_{ m classic}$	.0619	.1758	.0002	.0548	.1644	.0541	.1588	.0605	.1578	.0013	.1557	.1587
		$f_{ m bbb}$	.4961	.5858	.5826	.0213	.0772	.0487	.1508	.0532	.1495	.0016	.1461	.1587
	-	$f_{ m erm}$	-	-	-	.0576	.0810	-	-	.0930	.1566	-	-	-
	Learnt	$f_{ m quad}$	.0867	.2174	.0053	.0587	.1753	.0584	.1668	.0538	.1662	.0014	.1653	.1688
	(50%	$f_{\rm lambda}$	.1217	.2707	.0304	.0494	.1661	.0506	.1618	.0417	.1639	.0015	.1622	.1688
	data)	$f_{ m classic}$	.0782	.1954	.0007	.0667	.1783	.0652	.1686	.0594	.1692	.0013	.1674	.1688
CNN	(data)	$f_{ m bbb}$	.6069	.7066	.7908	.0287	.1073	.0468	.1553	.0412	.1530	.0012	.1517	.1688
(15	Learnt	$f_{ m quad}$	.0756	.1806	.0028	.0559	.1513	.0559	.1463	.0391	.1469	.0016	.1449	.1490
layers)	(70%	$f_{\rm lambda}$	.0922	.2121	.0133	.0486	.1477	.0500	.1437	.0507	.1449	.0012	.1438	.1490
	data)	$f_{ m classic}$	.0703	.1667	.0003	.0622	.1548	.0615	.1475	.0551	.1480	.0010	.1476	.1490
	(aata)	$f_{ m bbb}$	.4481	.5572	.4795	.0259	.0947	.0455	.1413	.0395	.1405	.0008	.1409	.1490
	-	$f_{ m erm}$	-	-	-	.0208	.0339	-	-	.0957	.1413	-	-	-

Table 5: Train and test set results on CIFAR-10 using Gaussian distributions over weights, three deep CNN architectures and two percentages of data used to build the data-dependent prior (50% and 70%, i.e. 25.000 and 35.000 examples respectively).

data for learning the prior: 50% and 70%, leaving respectively 25.000 and 15.000 examples to evaluate the bound. The conclusions are as follows: i) In this case, the improvements brought by learning the posterior through PBB with respect to the prior are much better and generally consistent across all experiments (e.g. 2 points in test 0-1 error for  $f_{\text{lambda}}$  when using 50% of the data for learning the prior). ii) Risk certificates are also non-vacuous and tight (although less than for MNIST). iii) We validate again that  $f_{lambda}$  shows better test performance but less tight risk certificates. iv) In this case, however,  $f_{\text{classic}}$  and  $f_{\text{quad}}$  seem much closer in terms of performance and tightness. In some cases,  $f_{\text{classic}}$  provides slightly tighter bounds, but also often worse test performance. The tighter bounds can be explained by our findings with the Pinsker inequality, which makes  $f_{\text{classic}}$  tighter when true loss is more than 0.25. This observation can be seen clearly in Figure 6. v) Obtained results with 15 layers are competitive, achieving similar performance than those reported for VGG-16 (Simonyan and Zisserman, 2015) (deep network proposed for CIFAR-10 with comparable architecture to the one tested with only fully connected and convolutional layers). The results indicate that 50% of the training data is not enough in this dataset to build a competitive prior and this influences the test performance and the risk certificates. The results with 70% of the data are, however, very close to those achieved by ERM across all three architectures. vii) Similarly than with the rest of the experiments, a major difference

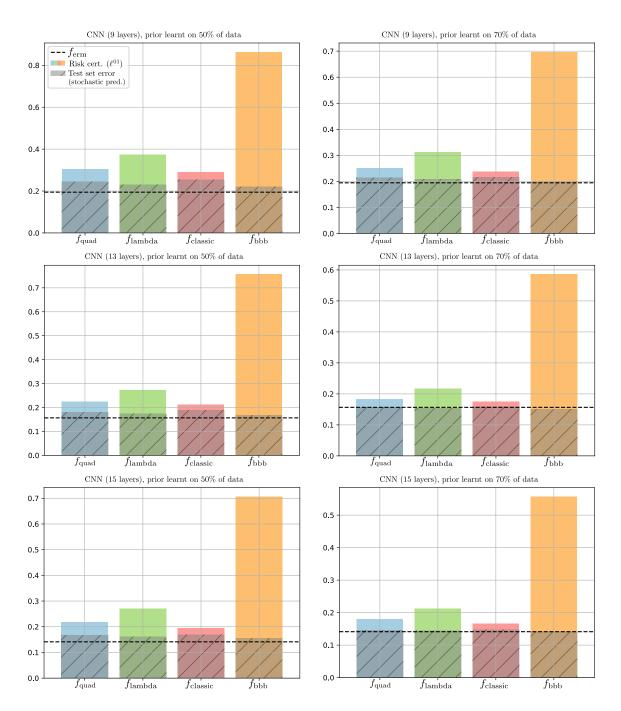


Figure 5: Bar plots of results achieved on CIFAR-10 for 3 different network architectures and two data-dependent priors (learnt using 50% and 70% of the data).

can be seen when comparing the risk certificate achieved by  $f_{\rm bbb}$  with the risk certificate achieved by PAC-Bayes inspired training objectives. viii) Finally, it is noteworthy how the KL gets generally smaller as we move to deeper architectures (specially from 9 to 13

layers), which is an interesting observation, as there are many more parameters used in the computation of the KL. This indicates that the posterior in deeper architectures stays much closer to the prior. We believe this may be because in a higher-dimensional weight space, the weight updates have a smaller euclidean norms, hence the smaller KL.

Note that more competitive and deeper neural baselines exist for CIFAR-10 nowadays. However, those deeper architectures often require of more advanced training strategies such as batch norm, data augmentation, cyclical learning rates, weight decay, etc. In our experiments, we decided to keep the training strategy as simple as possible, in order to focus on the ability of our training objectives alone to give good predictors and, more importantly, risk certificates with tight values. It is noteworthy that our training objectives are able to achieve this with a simple training strategy, and we leave the exploration of all the available training choices as future work.

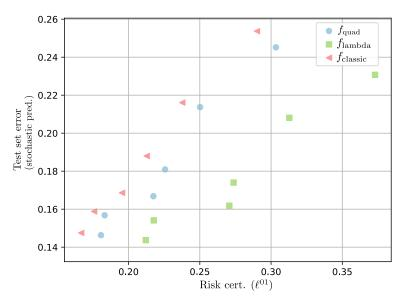


Figure 6: Scatter plot of the results obtained for CIFAR-10 using three different training objectives. The x-axis represents the risk certificate on the 01 loss and the y-axis the test set 01 loss achieved by the stochastic classifier.

#### 7.8 Additional miscellaneous experiments

In this section we discuss four interesting observations from our experiments, which we believe mark promising future research directions.

First, we present a plot of the performance obtained when using different training epochs to learn the prior and posterior. Figure 7 and 8 show a contour plot of the loss and risk certificate when training the prior and the posterior for different epochs (e.g. to check the effect of training the posterior with an under-fitted prior). These plots have been generated using the FCN architecture on MNIST with Gaussian distributions over weights. Similar results are obtained for the CNN architecture. Note that for the sake of visualisation in Figure 7 we are plotting much less epochs that those used to generate the final results (in

this case up to 20, whereas the rest of reported results were with 100 epochs) so the reported test set errors and risk certificates in this plot differ from those previously reported. Figure 7 shows that both training the prior and the posterior are crucial to improve the final loss and risk certificates, as the best loss and risk certificate values are found in the top right corner of the plot. The plot also shows that if the prior is under-fitted (e.g. if trained for only one or two epochs), then the final predictor can still be much improved with more training epochs for the posterior. However, a more adequate prior means that less epochs are needed to reach a reasonable posterior. Nonetheless, this is less apparent if the prior is not learnt (represented here as a training of 0 epochs, i.e. a random prior), in which case learning the posterior for longer does not seem to reach such competitive posteriors, which demonstrates the usefulness of data-dependent priors for obtaining tight risk certificates. In this experiment depicted in Figure 7 and 8, we also noted that only a few epochs of training the prior are enough to reach competitive posteriors and that learning the posterior for much longer (e.g. 1000 epochs) does not lead to overfitting, which reinforces the finding of Blundell et al. (2015) that the KL term act as a regulariser. Specifically, this can be seen in Figure 8, which shows that training the posterior for a large number of epochs does not worsen the test set error error and the risk certificate. There are still small scale differences (of up to 1%) in risk certificate and test set error for the dark blue colour region, but these can not be visually seen because of the scale of the colour legend. However, the important observation is that the differences are small across the dark blue region (if there were significant differences withing this region, then that would be an evidence of overfitting). This is, however, opposed to what we observe when training the prior through empirical risk minimisation, since the prior overfits easily in that case, which is why we had to learn the priors using dropout in all our experiments.

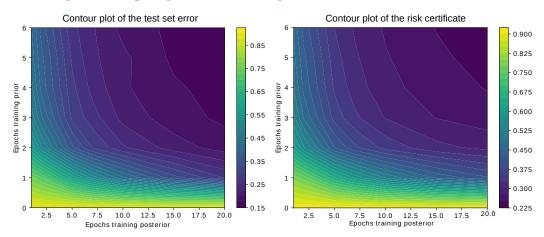


Figure 7: Contour plots of the test set error and risk certificate (under  $\ell_{01}$ ) after different training epochs learning the prior and posterior and initial scale hyper-parameters value  $\sigma_0 = 0.1$  for the prior.

Next, we compare the test set performance of the different predictors considered in this work (stochastic, deterministic and ensemble). The results for MNIST and CIFAR-10 are depicted in Figure 9. One can appreciate a very clear linear relationship between predictors.

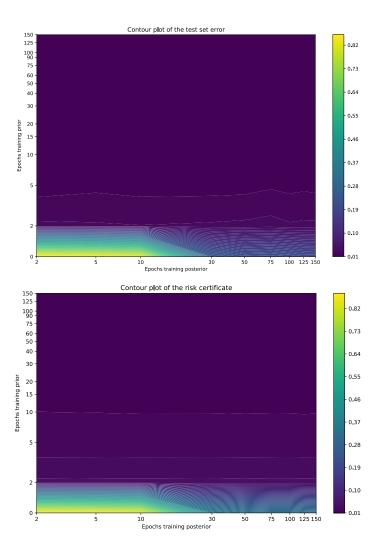


Figure 8: Contour plots of the test set error and risk certificate (under  $\ell_{01}$ ) after different training epochs learning the prior and posterior. Dropout is used when learning the prior. Note that training the posterior for a large number of epochs does not worsen the test set error or the risk certificate.

In the case of CIFAR-10 the results are similar across all predictors, whereas for MNIST the stochastic predictor obtains significantly worse results (see differences in scales of x and y axes). In the case of CIFAR-10 this may hint that our training strategy finds a solution within a large region of comparably good solutions, so that weight randomization does not affect significantly the test performance of the classifier. We plan to explore this interesting phenomenon in future work.

Thirdly, in Figure 10 we show a histogram of the final scale parameters  $\hat{\sigma}$  (i.e. standard deviation) for the Gaussian posterior distribution (both weights and biases). The plot shows that the optimisation changes the scale of different weights and biases, reducing specially those associated to the input and output layer. We think it is worth to experiment

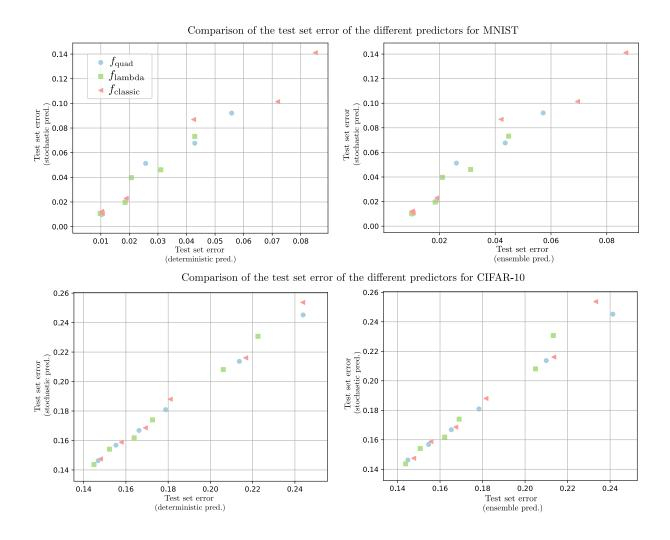


Figure 9: Representation of the results achieved by the different predictors that were studied (stochastic, deterministic and ensemble).

with different scale initialisations per layer in future work, as well as different covariance structures for the weight and bias distributions.

Finally, we aim to validate the use of the learnt posterior for uncertainty quantification. To do so, we use the ensemble predictor (100 members) using the CNN architecture in MNIST. Each member of the ensemble is a sample from the posterior. We define uncertainty as the number of members of the ensemble that disagree in the prediction. Figure 11 shows the test set digits for which the ensemble is most certain (top row) and uncertain (bottom row). It can be seen that the most uncertain digits indeed look unusual and could even confuse a human, whereas the most certain digits are easily identifiable as 4, 6 and 9. We believe that this simple visual experiment may indicate that there is promise in probabilistic neural networks trained by PBB objectives being of use for uncertainty quantification. However, more experiments in this direction are needed.

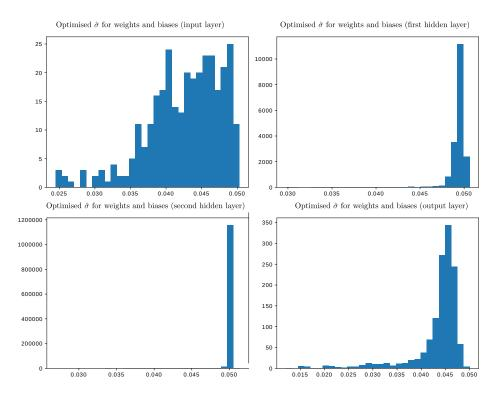


Figure 10: Histograms of the scale parameters for the Gaussian distribution at the end of the optimisation for the different layers of the CNN architecture on MNIST. All scale parameters were initialised to 0.05, i.e.  $\sigma_0 = 0.05$  for all coordinates, and  $\hat{\sigma}$  is the scale of the final output of training.



Figure 11: Representation of the test set digits for three classes (4, 6 and 9) in which the ensemble predictor is most certain/uncertain. Top row shows the digits with minimum uncertainty (all 100 members of the ensemble agree in the prediction). Bottom row shows the digits with highest uncertainty.

#### 7.9 Further discussion

We now discuss further the probabilistic neural network models studied in this paper, with a focus on their practical usefulness. We have demonstrated that the randomized predictors learnt by PBB come with a tight performance guarantee that is valid at population level, and is evaluated on a subset of the data used to train the PAC-Bayes posterior, i.e. evaluation of our certificates does not require a held out test set. We have observed that our methods show promise for self-certified learning, which is a data-efficient principle, and also shown that the same bound used for post-training evaluation of the risk certificate is useful for model selection. Practitioners may want to consider all these favourable properties.

However, probabilistic neural networks have additional advantages over their standard point estimator counterparts. The results of Blundell et al. (2015) have shown that probabilistic neural networks enable an intuitive and principled implementation of uncertainty quantification and classification reject options (e.g. allow the model to say "I don't know" when the classification uncertainty for a new example is higher than a certain threshold). Similarly, we have also shown the use of our models for uncertainty quantification in a very simple experiment with the ensemble predictor. This is just one example of the advantages of probabilistic neural network models (distributions over weights) compared to using point estimator models (fixed weights), but these models have shown promise towards many other goals, such as model pruning/distillation. Blundell et al. (2015) also showed that learning a weight distribution by minimizing the empirical loss while constraining its KL divergence to a prior gives similar results to implicit regularisation schemes (such as dropout). Similarly, in the experiments with our training objectives we have seen that overfitting was only an issue while learning the prior through ERM, but not during the posterior learning phase (as demonstrated by Figure 8).

Even though we have not experimented exhaustively with all of the cases described above, we hypothesize that all these advantages extend to probabilistic neural networks learnt by PAC-Bayes inspired objectives. This may make the use of stochastic classifiers with PAC-Bayes bounds more desirable than point estimator models with a PAC bound. This is also notwithstanding the tightness of the former, in contrast with the latter, which are known to be notoriously vacuous for the kinds of models studied in our experiments. All of these hypotheses should be validated thoroughly in future work.

#### 8. Conclusion and future work

In this paper we explored 'PAC-Bayes with Backprop' (PBB) methods to train probabilistic neural networks with different weight distributions, priors and network architectures. The take-home message is that the training methods presented in this paper are derived from sound theoretical principles and provide a simple strategy that comes with a performance guarantee that is valid at population level, i.e. valid for any unseen data from the same distribution as the training data. This is an improvement over methods derived heuristically rather than from theoretically justified arguments, and over methods that do not include a risk certificate valid on unseen examples. Additionally, we empirically demonstrate the usefulness of data-dependent priors for achieving competitive test set performance and, importantly, for computing risk certificates with tight values.

The results of our experiments on MNIST and CIFAR-10 have showed that these PBB objectives give predictors with competitive test set performance and with non-vacuous risk certificates that significantly improve previous results and can be used not only for guiding the learning algorithm and certifying the risk but also for model selection. This shows that PBB methods are promising examples of self-certified learning, since the values of the risk certificates output by these training methods are tight, i.e. close to the values of the test set error estimates. In particular, our results in MNIST with a small convolutional neural network (2 hidden layers) achieve 1% test set error and a risk certificate of 1.5%. We also evaluated our training objectives on large convolutional neural networks (up to 15 layers and around 13M parameters) with CIFAR-10. These results also showed risk certificates with tight values (18% of risk certificate for a stochastic predictor that achieves 14.6% of test set error). Note that to claim that self-certified learning is achieved would require testing a given training method across a wide range or datasets and architectures (so as to experimentally validate the claim), or theoretically characterizing the problems on which a given learning method is guaranteed to produce tight risk certificates.

In future work we plan to test different covariance structures for the weight distribution and validate a more extensive list of choices for the weight distributions across a larger list of datasets. We also plan to experiment how to approach the well-known dominance of the KL term in the optimisation of these objectives. Data-dependent priors seem like a promising avenue to do so. We also plan to explore deeper architectures. Finally, we plan to study risk certificates for the ensemble predictor. We also plan to study different ensemble methods, for instance the one that Thiemann et al. (2017) used with SVMs looks promising, it would be interesting to explore such method (and others) with neural networks.

#### References

- Alessandro Achille and Stefano Soatto. Emergence of Invariance and Disentanglement in Deep Representations. *Journal of Machine Learning Research*, 19(50):1–34, 2018.
- Charu C. Aggarwal. Neural Networks and Deep Learning. Springer, 2018.
- Pierre Alquier, James Ridgway, and Nicolas Chopin. On the properties of variational approximations of Gibbs posteriors. *Journal of Machine Learning Research*, 17(236):1–41, 2016.
- Amiran Ambroladze, Emilio Parrado-Hernández, and John Shawe-Taylor. Tighter PAC-Bayes bounds. Advances in Neural Information Processing Systems [NIPS 2007], 2007.
- David Barber and Christopher M. Bishop. Ensemble Learning for Multi-Layer Networks. In Advances in Neural Information Processing Systems [NIPS 1997], pages 395–401, 1997.
- Pier Giovanni Bissiri, Chris C. Holmes, and Stephen G. Walker. A general framework for updating belief distributions. *Journal of the Royal Statistical Society: Series B (Statistical Methodology)*, 78(5):1103–1130, 2016.
- Charles Blundell, Julien Cornebise, Koray Kavukcuoglu, and Daan Wierstra. Weight uncertainty in neural networks. In *International Conference on Machine Learning [ICML 2015]*, pages 1613–1622. PMLR, 2015.

- Stéphane Boucheron, Gábor Lugosi, and Pascal Massart. Concentration Inequalities: A Nonasymptotic Theory of Independence. Oxford University Press, 2013.
- Wray L. Buntine and Andreas S. Weigend. Bayesian back-propagation. *Complex Systems*, 5(6):603–643, 1991.
- Rich Caruana, Steve Lawrence, and C. Lee Giles. Overfitting in Neural Nets: Backpropagation, Conjugate Gradient, and Early Stopping. In *Advances in Neural Information Processing Systems [NIPS 2000]*, pages 402–408, 2000.
- Olivier Catoni. PAC-Bayesian Supervised Classification: The Thermodynamics of Statistical Learning, volume 56 of IMS Lecture Notes-Monograph Series. Institute of Mathematical Statistics, 2007.
- Cynthia Dwork, Vitaly Feldman, Moritz Hardt, Toni Pitassi, Omer Reingold, and Aaron Roth. Generalization in adaptive data analysis and holdout reuse. In *Advances in Neural Information Processing Systems* [NIPS 2015], pages 2350–2358, 2015a.
- Cynthia Dwork, Vitaly Feldman, Moritz Hardt, Toniann Pitassi, Omer Reingold, and Aaron Roth. Preserving statistical validity in adaptive data analysis. In *Symposium on Theory of Computing [STOC 2015]*, pages 117–126. ACM, 2015b.
- Gintare Karolina Dziugaite and Daniel M. Roy. Computing nonvacuous generalization bounds for deep (stochastic) neural networks with many more parameters than training data. In *Uncertainty in Artificial Intelligence [UAI 2017]*. AUAI Press, 2017.
- Gintare Karolina Dziugaite and Daniel M. Roy. Data-dependent PAC-Bayes priors via differential privacy. In *Advances in Neural Information Processing Systems* [NeurIPS 2018], pages 8440–8450, 2018.
- Gintare Karolina Dziugaite, Kyle Hsu, Waseem Gharbieh, Gabriel Arpino, and Daniel M. Roy. On the role of data in PAC-Bayes bounds. In *Artificial Intelligence and Statistics* [AISTATS 2021], pages 604–612. PMLR, 2021.
- Charles W. Fox and Stephen J. Roberts. A tutorial on variational Bayesian inference. Artificial Intelligence Review, 38(2):85–95, 2012.
- Yoav Freund. Self bounding learning algorithms. In Computational Learning Theory [COLT 1998], pages 247–258. ACM, 1998.
- Yarin Gal and Zoubin Ghahramani. Dropout as a Bayesian approximation: Representing model uncertainty in deep learning. In *International Conference on Machine Learning [ICML 2016]*, pages 1050–1059. PMLR, 2016.
- Pascal Germain, Alexandre Lacasse, François Laviolette, and Mario Marchand. PAC-Bayesian learning of linear classifiers. In *International Conference on Machine Learning [ICML 2009]*, pages 353–360. ACM, 2009.
- Pascal Germain, Francis Bach, Alexandre Lacoste, and Simon Lacoste-Julien. PAC-Bayesian theory meets Bayesian inference. In *Advances in Neural Information Processing Systems [NIPS 2016]*, pages 1884–1892, 2016.

- Ian Goodfellow, Yoshua Bengio, and Aaron Courville. Deep learning. MIT press, 2016.
- Benjamin Guedj. A Primer on PAC-Bayesian Learning. In Emmanuel Breuillard, editor, Congrès de la Société Mathématique de France, Collection SMF, volume 33, 2019.
- José Miguel Hernández-Lobato and Ryan Adams. Probabilistic backpropagation for scalable learning of Bayesian neural networks. In *International Conference on Machine Learning [ICML 2015]*, pages 1861–1869. PMLR, 2015.
- Geoffrey E. Hinton and Drew van Camp. Keeping the neural networks simple by minimizing the description length of the weights. In *Computational Learning Theory [COLT 1993]*, pages 5–13. ACM, 1993a.
- Geoffrey E. Hinton and Drew van Camp. Keeping neural networks simple. In *International Conference on Artificial Neural Networks [ICANN 1993]*, pages 11–18. Springer, 1993b.
- Martin Jankowiak and Fritz Obermeyer. Pathwise derivatives beyond the reparameterization trick. In *International Conference on Machine Learning [ICML 2018]*, pages 2240–2249. PMLR, 2018.
- Michael I. Jordan, Zoubin Ghahramani, Tommi S. Jaakkola, and Lawrence K. Saul. An Introduction to Variational Methods for Graphical Models. In *Learning in Graphical Models*, volume 89 of *NATO ASI Series*, pages 105–161. Springer, 1998.
- Joseph Keshet, David McAllester, and Tamir Hazan. PAC-Bayesian approach for minimization of phoneme error rate. In *IEEE International Conference on Acoustics*, Speech and Signal Processing [ICASSP 2011], pages 2224–2227. IEEE, 2011.
- Joseph Keshet, Subhransu Maji, Tamir Hazan, and Tommi Jaakkola. Perturbation Models and PAC-Bayesian Generalization Bounds. In *Perturbations, Optimization, and Statistics*, pages 289–309. MIT Press, 2017.
- Mohammad Emtiyaz Khan and Wu Lin. Conjugate-Computation Variational Inference: Converting Variational Inference in Non-Conjugate Models to Inferences in Conjugate Models. In *Artificial Intelligence and Statistics [AISTATS 2017]*, pages 878–887. PMLR, 2017.
- Xinjie Lan, Xin Guo, and Kenneth E. Barner. PAC-Bayesian Generalization Bounds for MultiLayer Perceptrons. arXiv:2006.08888, 2020.
- John Langford and Avrim Blum. Microchoice bounds and self bounding learning algorithms.  $Machine\ Learning,\ 51(2):165-179,\ 2003.$
- John Langford and Rich Caruana. (Not) bounding the true error. In Advances in Neural Information Processing Systems [NIPS 2001], pages 809–816, 2001.
- John Langford and Matthias Seeger. Bounds for averaging classifiers. Technical Report CMU-CS-01-102, Carnegie Mellon University, 2001.

- Gaël Letarte, Pascal Germain, Benjamin Guedj, and François Laviolette. Dichotomize and generalize: PAC-Bayesian binary activated deep neural networks. In *Advances in Neural Information Processing Systems* [NeurIPS 2019], pages 6872–6882, 2019.
- Guy Lever, François Laviolette, and John Shawe-Taylor. Tighter PAC-Bayes bounds through distribution-dependent priors. *Theoretical Computer Science*, 473:4–28, 2013.
- Ben London. A PAC-Bayesian analysis of randomized learning with application to stochastic gradient descent. In *Advances in Neural Information Processing Systems* [NIPS 2017], pages 2931–2940, 2017.
- Christos Louizos and Max Welling. Structured and efficient variational deep learning with matrix gaussian posteriors. In *International Conference on Machine Learning [ICML 2016]*, pages 1708–1716. PMLR, 2016.
- David J.C. MacKay. A practical Bayesian framework for backpropagation networks. *Neural Computation*, 4(3):448–472, 1992.
- Wesley J. Maddox, Pavel Izmailov, Timur Garipov, Dmitry P. Vetrov, and Andrew Gordon Wilson. A Simple Baseline for Bayesian Uncertainty in Deep Learning. In Advances in Neural Information Processing Systems [NeurIPS 2019], pages 13132–13143, 2019.
- James Martens and Roger Grosse. Optimizing neural networks with Kronecker-factored approximate curvature. In *International Conference on Machine Learning [ICML 2015]*, pages 2408–2417. PMLR, 2015.
- Andreas Maurer. A note on the PAC Bayesian theorem. arXiv:cs/0411099, 2004.
- David A. McAllester. PAC-Bayesian model averaging. In *Computational Learning Theory* [COLT 1999], pages 164–170. ACM, 1999.
- David A. McAllester. PAC-Bayesian stochastic model selection. *Machine Learning*, 51(1): 5–21, 2003.
- Shakir Mohamed, Mihaela Rosca, Michael Figurnov, and Andriy Mnih. Monte Carlo Gradient Estimation in Machine Learning. *Journal of Machine Learning Research*, 21(132): 1–62, 2020.
- Grégoire Montavon, Genevieve B. Orr, and Klaus-Robert Müller, editors. *Neural Networks: Tricks of the Trade*, volume 7700 of *Lecture Notes in Computer Science*. Springer, 2012. (2nd edition).
- Radford M. Neal. Bayesian training of backpropagation networks by the hybrid Monte Carlo method. Technical Report CRG-TR-92-1, University of Toronto, 1992.
- Behnam Neyshabur, Srinadh Bhojanapalli, David McAllester, and Nati Srebro. Exploring generalization in deep learning. In *Advances in Neural Information Processing Systems* [NIPS 2017], pages 5947–5956, 2017.

- Behnam Neyshabur, Srinadh Bhojanapalli, and Nathan Srebro. A PAC-Bayesian approach to spectrally-normalized margin bounds for neural networks. In *International Conference on Learning Representations [ICLR 2018]*, 2018.
- Asaf Noy and Koby Crammer. Robust forward algorithms via PAC-Bayes and Laplace distributions. In *Artificial Intelligence and Statistics [AISTATS 2014]*, pages 678–686. PMLR, 2014.
- Kazuki Osawa, Siddharth Swaroop, Mohammad Emtiyaz Khan, Anirudh Jain, Runa Eschenhagen, Richard E. Turner, and Rio Yokota. Practical Deep Learning with Bayesian Principles. In *Advances in Neural Information Processing Systems [NeurIPS 2019]*, pages 4289–4301, 2019.
- Emilio Parrado-Hernández, Amiran Ambroladze, John Shawe-Taylor, and Shiliang Sun. PAC-Bayes bounds with data dependent priors. *Journal of Machine Learning Research*, 13(112):3507–3531, 2012.
- Konstantinos Pitas. Dissecting Non-Vacuous Generalization Bounds based on the Mean-Field Approximation. In *International Conference on Machine Learning [ICML 2020]*, pages 7739–7749. PMLR, 2020.
- Robert Price. A useful theorem for nonlinear devices having Gaussian inputs. *IRE Transactions on Information Theory*, 4(2):69–72, 1958.
- Hippolyt Ritter, Aleksandar Botev, and David Barber. A scalable Laplace approximation for neural networks. In *International Conference on Learning Representations [ICLR 2018]*, 2018.
- Omar Rivasplata, Vikram M Tankasali, and Csaba Szepesvári. PAC-Bayes with Backprop. arXiv:1908.07380, 2019.
- Omar Rivasplata, Ilja Kuzborskij, Csaba Szepesvári, and John Shawe-Taylor. PAC-Bayes Analysis Beyond the Usual Bounds. In *Advances in Neural Information Processing Systems [NeurIPS 2020]*, pages 16833–16845, 2020.
- Francisco R. Ruiz, Michalis Titsias, and David Blei. The Generalized Reparameterization Gradient. In *Advances in Neural Information Processing Systems* [NIPS 2016], pages 460–468, 2016.
- Matthias Seeger. PAC-Bayesian Generalization Error Bounds for Gaussian Process Classification. *Journal of Machine Learning Research*, 3:233–269, 2002.
- Yevgeny Seldin and Naftali Tishby. PAC-Bayesian Analysis of Co-clustering and Beyond. Journal of Machine Learning Research, 11:3595–3646, 2010.
- Shai Shalev-Shwartz and Shai Ben-David. *Understanding Machine Learning*. Cambridge University Press, Cambridge, 2014.
- Karen Simonyan and Andrew Zisserman. Very Deep Convolutional Networks for Large-Scale Image Recognition. In *International Conference on Learning Representations [ICLR 2015]*, 2015.

- Nitish Srivastava, Geoffrey Hinton, Alex Krizhevsky, Ilya Sutskever, and Ruslan Salakhutdinov. Dropout: a simple way to prevent neural networks from overfitting. *Journal of Machine Learning Research*, 15(1):1929–1958, 2014.
- Ingo Steinwart and Andreas Christmann. Support Vector Machines. Springer, 2008.
- Sanjay Thakur, Herke Van Hoof, Gunshi Gupta, and David Meger. Unifying Variational Inference and PAC-Bayes for Supervised Learning that Scales. arXiv:1910.10367, 2019.
- Niklas Thiemann, Christian Igel, Olivier Wintenberger, and Yevgeny Seldin. A strongly quasiconvex PAC-Bayesian bound. In *International Conference on Algorithmic Learning Theory [ALT 2017]*, pages 466–492. PMLR, 2017.
- Ilya O. Tolstikhin and Yevgeny Seldin. PAC-Bayes-Empirical-Bernstein Inequality. In Advances in Neural Information Processing Systems [NIPS 2013], pages 109–117, 2013.
- Tim van Erven. PAC-Bayes Mini-tutorial: A Continuous Union Bound. arXiv:1405.1580, 2014.
- Paul Viallard, Rémi Emonet, Pascal Germain, Amaury Habrard, and Emilie Morvant. Interpreting Neural Networks as Majority Votes through the PAC-Bayesian Theory. NeurIPS 2019 Workshop on Machine Learning with Guarantees, 2019.
- Li Wan, Matthew Zeiler, Sixin Zhang, Yann Le Cun, and Rob Fergus. Regularization of neural networks using dropconnect. In *International Conference on Machine Learning* [ICML 2013], pages 1058–1066. PMLR, 2013.
- Max Welling and Yee Whye Teh. Bayesian Learning via Stochastic Gradient Langevin Dynamics. In *International Conference on Machine Learning [ICML 2011]*, pages 681–688. PMLR, 2011.
- Wenda Zhou, Victor Veitch, Morgane Austern, Ryan P. Adams, and Peter Orbanz. Non-vacuous Generalization Bounds at the ImageNet Scale: A PAC-Bayesian Compression Approach. In *International Conference on Learning Representations [ICLR 2019]*, 2019.